

SR 816.111

Ergänzung 1 zu Anhang 5 der Verordnung des EDI vom 22. März 2017 über das elektronische Patientendossier

Nationale Anpassungen der Integrationsprofile nach Artikel 5 Absatz 1 Buchstabe b EPDV-EDI

National extensions to the IHE Technical Framework

Ausgabe 2:24. Juni 2019(berichtigt am 26.11.2019)Inkrafttreten:15. Juli 2019

1	Introduction	3
1.1	Definitions of terms	4
1.1.1	EPR circle of trust	4
1.1.2	Patient Identifiers (EPR-SPID, MPI-PID)	4
1.1.3	Terminology	5
1.2	Requirements on XDS and XCA	6
1.2.1	MetadataLevel	6
1.2.2	Additional requirements on the Registry actor	6
1.2.3	Additional requirements on the Document Consumer actor	
1.2.4	Metadata	
1.3	Requirements on XDS-I.b	7
1.4	Expected actions for receiving actors receiving unexpected parameters	7
1.4.1	For ebXML-based profiles (e.g. XDS)	
1.4.2	For HL7v3-based profiles (e.g. PIXv3):	
1.5	Requirements on ATNA	
1.6	Requirements on XUA for Authentication and User Assertion	
1.6.1	Introduction	
1.6.2	Actors / Transactions	
1.6.3	Actor Groupings	
1.6.4	Transactions	
1.7	Requirements on PIXv3 for Patient Identity Feed	29
1.7.1	Message Semantics	
1.8	Requirements on PIXv3 for Patient Identifier Cross-reference Query	
1.8.1	Message Semantics	
1.8.2	Return Corresponding Identifiers	
1.9	Requirements on PDQv3 for Patient Demographics Query	
1.9.1	Message Semantics	
1.9.2	Patient Demographics Query Response	
1.10	Requirements on XCPD for Cross- Community Patient Discovery	
1.10.1	Modes and Options	
1.10.2	Cross Gateway Patient Discovery Request	
1.10.3	Cross Gateway Patient Discovery Response Caching	
1.11	Requirements on HPD for Replication	
1.11.1	Introduction	
1.11.2	Use-case: Provider information replication	45
1.11.3	Actors / Transactions	
1.11.4	Transactions	
1.11.5	Message Semantics	47
1.12	Requirements on XDS MU and RMU	
1.12.1	Immutable Metadata Attributes	
2	Appendix	
2.1	Appendix A – AuditMessage schema (AuditMessage.xsd)	
2.2	Appendix B – Provider Information Delta Download schema (PIDD.xsd)	
3	Figures	
4	Tables	

1 Introduction

Die in diesem Abschnitt dokumentierten nationalen Anpassungen der Integrationsprofile sollen in Verbindung mit den Definitionen von Integrationsprofilen, Aktoren und Transaktionen verwendet werden, die in den Bänden 1 bis 3 des IHE IT Infrastructure Technical Frameworks enthalten sind.

Dieses Dokument mit nationalen Anpassungen von IHE Integrationsprofilen wurde erstellt, um die schweizerischen Regelungen der Verordnung über das elektronische Patientendossier (EPDV, SR 816.11) zu erfüllen. Die EPDV und die EPDV-EDI werden in der amtlichen Sammlung (AS) veröffentlicht (in Deutsch, Französisch und Italienisch).

The national extensions documented in this section shall be used in conjunction with the definitions of integration profiles, actors and transactions provided in Volumes 1 through 3 of the IHE IT Infrastructure Technical Framework.

This document with national extensions of IHE integration profiles was authored in order to fulfil the Swiss regulations of the Ordinance on the Electronic Patient Record (EPRO, SR 816.11). The EPRO and the EPRO-DFI are published in Official Compilation of Federal Legislation¹ (AS) (available in German, French and Italian).

¹ German: https://www.admin.ch/opc/de/classified-compilation/20111795/index.html French: https://www.admin.ch/opc/fr/classified-compilation/20111795/index.html Italian: https://www.admin.ch/opc/it/classified-compilation/20111795/index.html

1.1 Definitions of terms

1.1.1 EPR circle of trust

From an organizational perspective and in terms of the Electronic Patient Record Act (EPRA), communities are an association of healthcare professionals and their institutions. Communities who want to participate in the Swiss EPR must comply with the certification requirements as laid down in the implementing provisions for the EPRA. Such communities and, in particular, their gateways will be listed in a community portal index (CPI) provided by the FOPH and therefore form a circle of trust by mutual recognition of their conformity related to data protection and data privacy. Furthermore, all required central services are also part of this circle of trust.

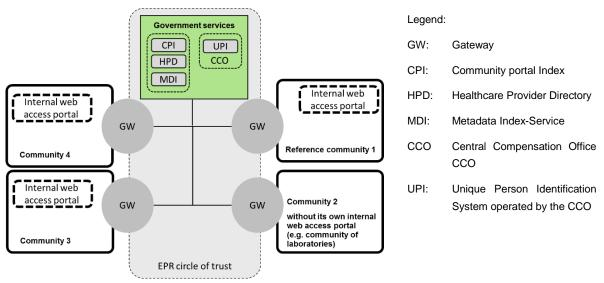


Figure 1: Swiss EPR circle of trust

1.1.2 Patient Identifiers (EPR-SPID, MPI-PID)

Communities in the EPR circle of trust use the national EPR sectoral patient identifier (EPR-SPID) only for cross-community communication. The Federal Central Compensation Office1 (CCO) is the institution which issues EPR-SPID's (EPR Sectorial Personal Identification Number). The CCO is the only institution which is allowed to correlate the Social Security Number (AHVN13) with the EPR-SPID. There is no correlation possible back from the EPR-SPID to the Social Security Number. This is political intention in order to achieve highest possible patient privacy.

Within a community patients are identified by a MPI-PID which is managed by a community Master Patient Index (MPI). Primary Systems may correlate their local patient identifier with the MPI-PID. For cross-community communication the gateways may correlate the MPI-PID to the EPR-SPID.

¹ http://www.zas.admin.ch/index.html

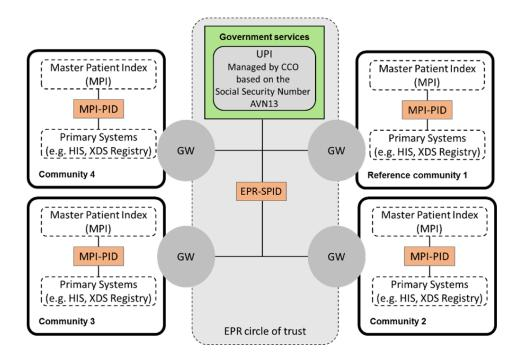


Figure 2: Swiss Patient Identifier

1.1.3 Terminology

The key words "MUST", "MUST NOT", "REQUIRED", "SHALL", "SHALL NOT", "SHOULD", "SHOULD", "SHOULD", "NOT", "RECOMMENDED", "MAY", and "OPTIONAL" in this document are to be interpreted as described in [RFC2119]¹.Volume 1 – Integration Profile

Scope of precisions

The extensions, restrictions and translations specified apply to the following IHE IT Infrastructure (ITI) Integration profiles:

- IT Infrastructure: Cross-Enterprise Document Sharing (XDS)
- IT Infrastructure: Cross-Community Access (XCA)
- IT Infrastructure: Cross-Enterprise Document Sharing for Imaging (XDS-I.b)
- IT Infrastructure: Audit Trail and Node Authentication (ATNA)
- IT Infrastructure: Cross-Enterprise User Assertion (XUA)
- IT Infrastructure: Patient Identifier Cross-Reference HL7 V3 (PIXv3)
- IT Infrastructure: Patient Demographic Query HL7 V3 (PDQv3)
- IT Infrastructure Technical Framework Supplement: Cross-Community Patient Discovery (XCPD)
- IT Infrastructure Technical Framework Supplement: Healthcare Provider Directory (HPD)
- IT Infrastructure Technical Framework Supplement: XDS Metadata Update (XDS MU)
- IT Infrastructure Technical Framework Supplement: Restricted Metadata Update (RMU)

¹ For full text of RFC2119 see <u>https://www.ietf.org/rfc/rfc2119.txt</u>

1.2 Requirements on XDS and XCA

1.2.1 MetadataLevel

In Stored Queries (transactions ITI-18, ITI-38), the parameter \$MetadataLevel, whenever provided, shall equal to 1 (one). Whenever a receiving actor (e.g. a Document Registry) discovers that this requirement is violated in an incoming request, it shall reject this request and return an error with the code XDSRegistryError (see section 1.3).

1.2.2 Additional requirements on the Registry actor

Document Registries MUST reject metadata registration requests containing Folders and/or Associations whose source and/or target objects are Folders.

1.2.2.1 Reference ID Option

The Registry must support the Reference ID Option (see ITI TF Vol 1: 10.2.6) thus to support the use case of imaging where an Imaging Source must store specific values to the DocumentEntry.referenceld-List attribute.

1.2.3 Additional requirements on the Document Consumer actor

Whenever the role of the accessing user is not DADM (Document Administrator), the Document Consumer MUST NOT display metadata of and references to objects of the following types:

- Submission Sets not containing any DocumentEntry or Association object the accessing person is permitted to retrieve,
- Folders,
- Associations whose source and/or target objects are any of the above objects.

1.2.4 Metadata

1.2.4.1 DeletionStatus

An extra metadata attribute is introduced for the following use cases:

- To submit a deletion request for a document.
- To mark a document provided by a health care professional, that it should not be deleted after the by law determinate time period.

For the extra metadata attribute, the Predefined URN datatype is used (see ITI TF Vol 3 section 4.2.3.1.7 Metadata Attribute Data types). It shall have the name of urn:e-health-suisse:2019:deletionStatus. The following values are defined:

Value	Expected behavior
urn:e-health-suisse:2019:deletionStatus:deletionNotRequested	No action requested. This value can also be sent to undo the other options.
urn:e-health-suisse:2019:deletionStatus:deletionRequested	Document shall be deleted.
urn:e-health-suisse:2019:deletionStatus:deletionProhibited	This document shall not be deleted after the time period for the deletion of out- dated documents as defined in the law.

Table 1: DeletionStatus in the document metadata

1.2.4.1.1 Expected Action

After receiving a deletionRequest equal to deletionRequested in a metadata update transaction the Registry has the options to either:

- Store the received deletionStatus to the corresponding DocumentEntry in the Registry data store. It is then in the responsibility of the community holding the Document to delete the document and corresponding metadata in reasonable time.
- Directly delete the corresponding metadata. It is then in the responsibility of the community holding the Document to also delete the document in reasonable time if not done directly.

After receiving a deletionRequest equal to deletionProhibited in a metadata update transaction the Registry has to store the received deletionStatus to the corresponding DocumentEntry in the Registry data store. It is then expected that the documents will not be deleted after the by law determinate time period.

1.2.4.2 Metadata Optionality

To fulfill national requirements metadata optionality is changed as follows (see ITI TF Vol 3 - Table 4.3.1-3: Sending Actor Metadata Attribute Optionality):

Metadata Element	Metadata Attribute	XDS DS	XDS DR
DocumentEntry	Title	R	R
DocumentEntry	DeletionStatus	0	0
SubmissionSet	Author	R	R

Table 2: Metadata Optionality

1.2.4.3 SubmissionSet.Author.AuthorRole

In order to mark documents that were published by patients or their representatives as such, it is necessary to store this information consistently in the metadata. For given use case the SubmissionSet.Author.AuthorRole attribute shall be used and is therefore required. The value to use in this attribute is the corresponding coded value from the SubmissionSet.Author.AuthorRole value set with the OID 2.16.756.5.30.1.127.3.10.1.41. Document Consumers can then mark the documents with a code corresponding to patients or representatives as documents published by the patient.

1.3 Requirements on XDS-I.b

When a Imaging Document Source provides a document to the Document Repository, it must provide the StudyInstanceUID, found in the to be registered KOS object, in the referenceIdList (urn:ihe:iti:xds:2013:referenceIdList) attribute of the documentEntry metadata.

1.4 Expected actions for receiving actors receiving unexpected parameters

1.4.1 For ebXML-based profiles (e.g. XDS)

Whenever the receiving actor detects that the incoming message is invalid (e.g. a required element is missing, or a prohibited element is present, or an element has a wrong cardinality, or an element has a wrong format, or an element references an unknown entity, or an element is not consistent with other message elements, etc.), it MUST reject this message and MUST NOT execute the action requested in it.

The response message MUST specify the corresponding status code and provide information about each discovered error as prescribed in Section 4.2.4 "Success and Error Reporting" of ITI TF-3.

Note: independently from whether the incoming request message is valid or not, the receiving actor MAY create additional sub-elements RegistryError with attribute @severity set to "urn:oasis:names:tc:ebxml-

regrep:ErrorSeverityType:Warning" to inform the sending actor about request message anomalies which are important in some regard but did not lead to rejection of the request.

1.4.2 For HL7v3-based profiles (e.g. PIXv3):

Whenever the receiving actor detects that the incoming message is invalid (e.g. a required element is missing, or a prohibited element is present, or an element has a wrong cardinality, or an element has a wrong format, or an element references an unknown entity, or an element is not consistent with other message elements, etc.), it MUST reject this message and MUST NOT execute the action requested in it.

The response message MUST specify the code "AE" (application error) in both Acknowledgement.type-Code (transmission wrapper) and QueryAck.queryResponseCode (control act wrapper), and provide for each discovered error a sub-element Acknowledgement.acknowledgementDetail with the following contents:

- typeCode fixed value "E" (error).
- code error code, preferably from the HL7 code system 2.16.840.1.113883.12.357 or 2.16.840.1.113883.5.1100.
- text description of the error in one or more natural languages.

Note: independently from whether the incoming request message is valid or not, the receiving actor MAY create additional sub-elements Acknowledgement.acknowledgementDetail with typeCode equal to "I" (information) or "W" (warning) to inform the sending actor about request message anomalies which are important in some regard but do not lead to rejection of the request.

1.5 Requirements on ATNA

The following additional requirements apply to ATNA audit records generated by IHE and EPR actors:

- The attribute //AuditSourceIdentification/@AuditEnterpriseSiteID is required and shall contain the OID of the audit source.
- Whenever an element //PatrticipantObjectIdentification describes an XDS document, the attribute //PatrticipantObjectIdentification/@ParticipantObjectSensitivity shall contain the confidentiality code of this document (if known). The format is HL7v2 CE with the code system OID as the code system name, e.g. 1051000195109^normal^2.16.840.1.113883.6.96.
- In all elements of the type CodedValueType: whenever the represented code belongs to the Swiss Metadata value set, the attribute @codeSystemName shall contain the OID of the corresponding code system instead of its symbolic name. For all other codes, this requirement is optional.

In addition to the fine-grained ATNA logging, the ERPA prescribes to log coarse-grained (and easy understandable by the patient) information about any processing of a patient's EPR, and to provide this information upon the patient's request in conformance with the national profile "Audit Trail Consumption" (CH:ATC). Thereby, ATNA audit records can serve as raw data of CH:ATC responses.

1.6 Requirements on XUA for Authentication and User Assertion

1.6.1 Introduction

The Federal Act on Electronic Patient Records (EPRA) requires a secure environment and therefore strong authentication and access control mechanisms within the EPR circle of trust.

The XUA Profile in the IHE Technical Framework Vol. 1 defines means to communicate claims about authenticated principals (users, applications and systems) in transactions that cross enterprise boundaries. In the context of the EPR these claims are used for access control and to protocol information not available in the transaction messages. While the requirements on the X-Service User on the authentication of principals and the method that the X-Service User (e.g. XDS Document Consumer) uses to get the Assertion, are outside of scope of the standard IHE XUA Profile (see IHE TF 1), they are of importance for the Swiss EPR.

The requirements on the X-Service User on the authentication of persons (e.g. patients, healthcare professionals) are specified in annex 8 EPRO-FDHA and are out of the scope of this national extension. This national extensions only adds some additional information, especially to bridge the IHE vocabulary used in this national extension to the vocabulary used in annex 8 EPRO-FDHA.

The requirements on authentication of impersonal technical user (e.g. applications, systems) are not specified in annex 8 EPRO-FDHA. The Federal Act on Electronic Patient Records allows a write only access for technical users. Consequently, this national extension specifies the method, a technical user implementing a X-Service User (XDS Document Source) must use to retrieve an Assertion.

The IHE XUA Profile defines the means to communicate principal attributes (e.g. ID, Name) and session attributes (e.g. purpose of use) that appear to be needed in the use cases, leaving the definition of the standards to be used to identify these attributes and their values. Consequently, this national extension specifies the attributes and which values to be used in the Swiss EPR. Due to the special requirements of the Swiss EPR, the required attributes, their format and their possible values are not interdependent, but depend on the user role. This dependency of the attributes to the user role is taken into account by using extensions. For example the patient extension defines the attributes to be provided, their format and allowed values for an assertion to be used by patients, which differs from the requirements on the assertion to be used by a healthcare professional or other roles defined in the Swiss EPR.

A relationship is called "on behalf of"-relationship, if an authenticated person or system acts on behalf of a subject, that is registered in the community and authorized to access an EPR. For persons or systems acting on behalf of an authorized subject (responsible) inherit the access rights from their responsible. Access rights of subjects acting "on behalf of" can therefore not be managed independently.

The following roles are defined in the Swiss EPR and reflected in the extensions: A **healthcare professional** may read from and write data and documents to an EPR in a treatment context, if authorized by the patient either directly or through membership to an authorized group. An **assistant** may act on behalf of a healthcare professional and inherits the access rights of the healthcare professional she /he is acting on behalf of. A **technical user** (e.g. an application or system) may write data and documents to an EPR acting on behalf of a healthcare professional who is named to be responsible for the technical user. A **patient** may read and write data to its own EPR, e.g. read and write documents to an EPR or authorize healthcare professionals to do so. A **representative** may manage an EPR on behalf of the patient. A **policy administrator** may open or delete an EPR, i.e. read, write or delete the access policies of an EPR. A **document administrator** may correct errors on documents and document metadata level in EPR.

The roles described above may differ from the real life roles of the user. A user acting with role assistant in the Swiss EPR may be medical assistant or a healthcare professional in real life; a user acting with role representative in the Swiss EPR may be an assistant, a healthcare professional or a private person in real life; a user acting with role policy administrator or document administrator in the Swiss EPR may be an assistant, a healthcare professional or a hospital employee in real life.

While the method used by a X-Service User (e.g. Document Consumer) to determine the contents of the assertion is outside of scope of the standard IHE XUA Profile, it is of importance in the Swiss EPR. Consequently, this national extension specifies the actors and transactions for the X-Service User to claim the required attributes and to retrieve the assertion used to communicate the claims to the X-Service Provider.

In the Swiss EPR the XUA token conveys all the required information to enable actors grouped with the X-Service Provider to enforce the access rights policies. These are user identity claims (i.e. GLN of healthcare professionals or EPR-SPID of patients) as well as claims related to the current user session (i.e. purpose of use or the health record which is accessed).

For security reasons in the Swiss EPR, identity claims must be validated, if they are claimed from sources, which are outside the certification scope of the Swiss EPR (i.e. primary systems). Consequently this national extensions defines the requirements on the validation of the identity claims to be performed when accessing a protected resource of the Swiss EPR.

To support identifier transformations and "on behalf of"-transformations, each community must manage community-local data sources for the X-Assertion Provider actor. Annex 2 EPRO-FDHA (subparagraphs 1.4.2, 1.6 and 8.2) defines operational certification requirements on these data sources.

1.6.2 Actors / Transactions

The following figures show the actors and transactions specified in this national extension in two different scenarios: Figure 3 shows the actors and transaction in a scenario, when an Actor grouped with a X-Service User (e.g. Document Consumer) communicates with one single community. Figure 4 instead shows a cross-community scenario, when an actor grouped with the X-Service User connected to a community requests protected resources from a remote community.

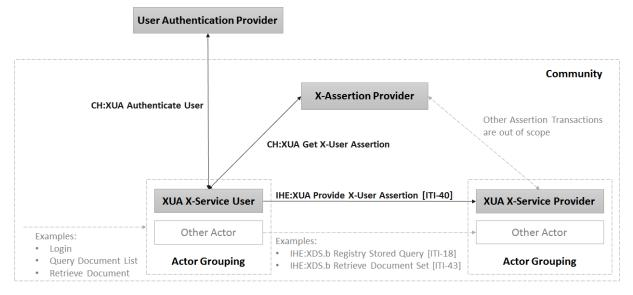


Figure 3: XUA Actors for the use within one community

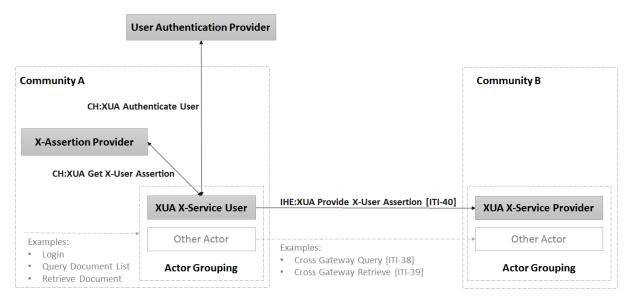


Figure 4: XUA Actors for the use in cross-community communications

Optionality Actor Transaction Remark X-Service User Provide X-User Assertion [ITI-40] R see ITI TF-2b: 3.40 X-Service Provider Provide X-User Assertion [ITI-40] see ITI TF-2b: 3.40 R X-Assertion Provider Get X-User Assertion R X-Service User Get X-User Assertion R User Authentication Provider R Authenticate User

Actors must perform the following required transactions (labelled "R"):

Table 3: XUA actors and transactions

R/O

Here the Authenticate User transaction is labelled "R/O" for the X-Service User. It is optional in the technical user extension and required in all other extensions.

1.6.3 Actor Groupings

X-Service User

The actors of this national extension MUST be grouped with other actors as follows:

Authenticate User

EPR Actor	Optionality	Actor to be grouped with	Remark
	R	CT Time Client	
X-Service User	R	ATNA Secure Node	Indirect, via grouped actors
	R	CT Time Client	Indirect, via grouped actors
X-Service Provider	R	ATNA Secure Node	Indirect, via grouped actors
	R	CH:ADR Authorization De- cision Consumer	Indirect, via grouped actors
X-Assertion Provider	R	CT Time Client	
	R	HPD Provider Information Consumer	
User Authentication Provider	R	CT Time Client	

Table 4: Required groupings of actors defined in this national extension

The following actors of the Swiss EPR MUST be grouped with actors from this national extension:

EPR Actor	Optionality	Actor to be grouped with	Remark
XDS Document Consumer	R	X-Service User	
XDS Document Source	R	X-Service User	
XDS-I.b Imaging Document Con- sumer	R	X-Service User	
XDS-I.b Imaging Document Source	R	X-Service Provider	
XDS MU Document Administrator	R	X-Service User	
RMU Update Initiator	R	X-Service User	
XCA(I) Initiating (Imaging) Gateway	R	X-Service User	
XCA(I) Responding (Imaging) Gate- way	R	X-Service Provider	

EPR Actor	Optionality	Actor to be grouped with	Remark
CH:PPQ Policy Source	R	X-Service User	
CH:PPQ Policy Consumer	R	X-Service User	
CH:ADR Authorization Decision Con- sumer	R	X-Service User	
CH:ADR Authorization Decision Pro- vider	R	X-Service Provider	
XDS Document Registry	R	X-Service Provider	By grouping with ADR Consumer
XDS Document Repository	R	X-Service Provider	
CH:PPQ Policy Repository	R	X-Service Provider	By grouping with ADR Consumer
RMU Update Responder	R	X-Service Provider	
CH:ATC Patient Audit Consumer	R	X-Service User	Via IUA with XUA op- tion.
CH:ATC Patient Audit Record Repos- itory	R	X-Service Provider	By grouping with ADR Consumer and IUA Resource Server.

Table 5: Required groupings of actors in the EPR with actors defined in this national extension

1.6.4 Transactions

1.6.4.1 Authenticate User

1.6.4.1.1 Scope

The Authenticate User transaction is used by an X-Service User to pass identity claims to the User Authentication provider. The User Authentication Provider authenticates the user and returns a SAML 2 Authentication Assertion. For details of the transaction and message semantics see annex 8 EPRO-FDHA.

1.6.4.1.2 Use Case Roles

Actor: User Authentication Provider

Role: Verifies the authentication information, creates a SAML 2 Identity Assertion and sends it to the X-Service User. This actor corresponds to the term "Identity Provider" as defined and specified in annex 8 EPRO-FDHA.

Actor: X-Service User

Role: Communicates authentication information to the User Authentication Provider and receives a SAML 2 Identity Assertion. Communicates authorization information to the X-Assertion Provider and receives a SAML Authorization Assertion. Provides the SAML Authorization Assertion in the Provide X-User Assertion [ITI-40] transaction. This actor also corresponds to the term "Relying Party" as defined and specified in annex 8 EPRO-FDHA.

1.6.4.1.3 Referenced Standards

For the referenced standards of this transaction see annex 8 EPRO-FDHA.

1.6.4.1.4 Interaction Diagram

For details on the transaction, the message semantics and the interaction diagram see annex 8 EPRO-FDHA.

1.6.4.2 Get X-User Assertion

1.6.4.2.1 Scope

The Get X-User Assertion transaction is used by an X-Service User to pass claims to the X-Assertion Provider. The X-Assertion Provider validates the claims and returns a XUA Token with the attributes required to enforce access rights according to the regulations of the Federal Act on Electronic Patient Records.

1.6.4.2.2 Use Case Roles

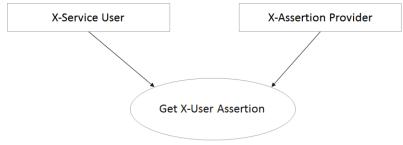


Figure 5: Use Case Roles for Get X-User Assertion

Actor: X-Service User

Role: Communicates authentication information to the User Authentication Provider and receives a SAML 2 Identity Assertion. Communicates authorization information to the X-Assertion Provider and receives a SAML Authorization Assertion. Provides the SAML Authorization Assertion in the Provide X-User Assertion [ITI-40] transaction.

Actor: X-Assertion Provider

Role: Verifies authorization information, creates a SAML Authorization Assertion and sends it to the X-Service User.

1.6.4.2.3 Referenced Standards

The following standards are normative for this transaction:

- Bindings for the OASIS Security Assertion Markup Language (SAML) V2.0 https://docs.oasis-open.org/security/saml/v2.0/saml-bindings-2.0-os.pdf
- Authentication Context for the OASIS Security Assertion Markup Language (SAML) V2.0
 <u>https://docs.oasis-open.org/security/saml/v2.0/saml-authn-context-2.0-os.pdf</u>
- Assertions and Protocols for the OASIS Security Assertion Markup Language (SAML) V2.0 https://docs.oasis-open.org/security/saml/v2.0/saml-core-2.0-os.pdf
- Profiles for the OASIS Security Assertion Markup Language (SAML) V2.0 https://docs.oasis-open.org/security/saml/v2.0/saml-profiles-2.0-os.pdf
- Security Assertion Markup Language (SAML) V2.0 Technical Overview Committee Draft 02, 25 March 2008 <u>http://docs.oasis-open.org/security/saml/Post2.0/sstc-saml-tech-overview-2.0.pdf</u>
- Web Services Security: SAML Token Profile 1.1
 <u>https://docs.oasis-open.org/wss/v1.1/wss-v1.1-spec-os-SAMLTokenProfile.pdf</u>
- Web Services Security: SOAP Message Security 1.1 (WS-Security 2004)
 <u>https://docs.oasis-open.org/wss/v1.1/wss-v1.1-spec-os-SOAPMessageSecurity.pdf</u>
- WS-Trust 1.3 http://docs.oasis-open.org/ws-sx/ws-trust/v1.3/ws-trust.html
- OASIS eXtensible Access Control Markup Language (XACML) v2.0 https://www.oasis-open.org/standards#xacmlv2.0
- OASIS Multiple Resource Profile of XACML v2.0
 <u>https://docs.oasis-open.org/xacml/2.0/access_control-xacml-2.0-mult-profile-spec-os.pdf</u>

 OASIS SAML 2.0 profile of XACML v2.0 http://docs.oasis-open.org/xacml/xacml-saml-profile/v2.0/xacml-saml-profile-v2.0.html

1.6.4.2.4 Interaction Diagram

The interactions Get X-User Assertion request and response are normative for this national extension. Other shown interactions are informative and assist with understanding or implementing this transaction.

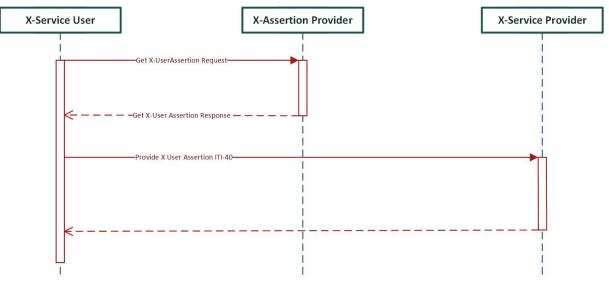


Figure 6: Get X-User Assertion interaction diagram

1.6.4.2.4.1 Trigger Events

The Get X-User Assertion transaction MUST be executed when an X-Service User actor aims to request a protected resource from an actor grouped with the X-Service Provider and one of the following events occur:

- the current session has no assigned XUA token;
- the claimed attributes change during the current user session;
- the time interval defining the validity period of the XUA token is exceeded or is expected to exceed soon.

1.6.4.2.4.2 Message Semantics

The message model of Get X-User Assertion transaction implements the message model of the Security Token Framework defined in WS-Trust 1.3.

The Get X-User Assertion response message extends the <wst:RequestSecurityTokenResponse> message defined in WS-Trust 1.3. In addition to the mandatory elements defined in WS-Trust 1.3, the Get X-User Assertion response MUST contain a <wst:RequestedSecurityToken> element with a <saml2:Assertion> as defined in 1.6.4.3 below or a WS-Trust 1.3 error response detailed in section 1.6.4.2.4.4, if the request was invalid, malformed or not understood for other reasons.

The Get X-User Assertion request message extends the <wst:RequestSecurityToken> message defined in WS-Trust 1.3. In addition to the elements defined in WS-Trust 1.3, the Get X-User Assertion request MUST contain a <wst:Claims> element with the Dialect set to "http://www.bag.admin.ch/epr/2017/an-nex/5/amendment/2".

The <wst:Claims> element must have the following child elements:

• There MUST be an <Attribute> element with name "urn:oasis:names:tc:xspa:1.0:subject:purposeofuse". The <AttributeValue> child element MUST convey a coded value of the current transaction's <PurposeOfUse>. There are three values to be distinguished within the EPR: Normal Access, Emergency Access and Automatic Upload (for Document Sources in the role Technical User, TCU) with the corresponding codes NORM, EMER and AUTO from code system 2.16.756.5.30.1.127.3.10.5 of the CH:EPR value set.

- There MUST be one <Attribute> element with name "urn:oasis:names:tc:xacml:2.0:subject:role". The <AttributeValue> child element MUST convey a coded value of the subject's <Role>.
- There MUST be an <Attribute> element with name "urn:oasis:names:tc:xacml:2.0:resource:resource-id". The <AttributeValue> MUST convey the EPR-SPID identifier of the patient's record and the patient assigning authority formatted in CX syntax as specified in the XUA profile.

Depending on the extension used additional <Attribute> are required, as described in the following sections.

1.6.4.2.4.2.1 Heathcare Professional Extension

For healthcare professionals the Get X-User Assertion request MUST convey the SAML 2 Identity Assertion retrieved from the Authenticate User transaction response described above. The SAML 2 Identity Assertion MUST be contained in the Web Service security header of the SOAP message.

In the healthcare professional extension the role claim ("urn:oasis:names:tc:xacml:2.0:subject:role") attribute MUST be the code HCP from code system 2.16.756.5.30.1.127.3.10.6 of the CH:EPR value set.

1.6.4.2.4.2.2 Assistant Extension

For assistants the Get X-User Assertion request MUST convey the SAML 2 Identity Assertion retrieved from the Authenticate User transaction response described above. The SAML 2 Identity Assertion MUST be contained in the Web Service security header of the SOAP message.

The following attributes MUST be added to the <wst:Claims> element of the Get X-User Assertion request with the assistant extension:

- There MUST be one <Attribute> element with name "urn:e-health-suisse:principal-id". The <AttributeValue> child element MUST convey the GLN of the healthcare professional an assistant is acting on behalf of.
- There MUST be one <Attribute> element with the attribute name "urn:e-health-suisse:principalname". The <AttributeValue> child element MUST convey the name of the healthcare professional an assistant is acting on behalf of.

In the assistant extension the role claim ("urn:oasis:names:tc:xacml:2.0:subject:role") attribute MUST be the code ASS from code system 2.16.756.5.30.1.127.3.10.6 of the CH:EPR value set.

The following optional attributes MAY be used in the <wst:Claims> element of the Get X-User Assertion request in the assistant extension:

- There MAY be one or more <Attribute> elements with name "urn:oasis:names:tc:xspa:1.0:subject:organization". If present the <AttributeValue> child element MUST convey a plain text the subject's organization is named by.
- There MAY be one or more <Attribute> elements with name "urn:oasis:names:tc:xspa:1.0:subject:organization-id". If present the <AttributeValue> child element MUST convey the ID of the subject's organization or group. The ID MUST be an OID in the format of an URN.

1.6.4.2.4.2.3 Technical User Extension

In the technical user extension the system or application MUST be authenticated with a SAML 2 Identity Assertion in the security header of the SOAP message of the Get X-User Assertion request.

In the technical user extension the SAML 2 Identity Assertion MUST be signed by the technical user with a private key that uniquely identifies the technical user. The SAML 2 Identity Assertion MUST convey the unique ID of the technical User in the name identifier and a subject confirmation with bearer method in the <saml2:Subject> element.

The following attributes MUST be added to the <wst:Claims> element of the Get X-User Assertion request with the technical user extension:

- There MUST be one <Attribute> element with name attribute "urn:e-health-suisse:principal-id". The <AttributeValue> child element MUST convey the GLN of the legal responsible healthcare professional the technical user is acting on behalf of.
- There MUST be one or more <Attribute> elements with name attribute "urn:e-health-suisse:principal-name".The <AttributeValue> child element MUST convey the name of the legal responsible healthcare professional the technical user is acting on behalf of.

In the technical user extension the role claim ("urn:oasis:names:tc:xacml:2.0:subject:role") attribute MUST be code TCU from code system 2.16.756.5.30.1.127.3.10.6 of the CH:EPR value set.

In the technical user extension the purpose of use claim ("urn:oasis:names:tc:xspa:1.0:subject:purposeofuse") attribute MUST be code AUTO from code system 2.16.756.5.30.1.127.3.10.5 of the CH:EPR value set.

1.6.4.2.4.2.4 Policy Administrator Extension

For policy administrators the Get X-User Assertion request MUST convey the SAML 2 Identity Assertion retrieved from the Authenticate User transaction response described above. The SAML 2 Identity Assertion MUST be contained in the Web Service security header of the SOAP message.

In the policy administrator extension the role claim ("urn:oasis:names:tc:xacml:2.0:subject:role") attribute MUST be code PADM from code system 2.16.756.5.30.1.127.3.10.6 of the CH:EPR value set.

In the policy administrator extension the purpose of use claim ("urn:oasis:names:tc:xspa:1.0:subject:purposeofuse") attribute MUST be code NORM from code system 2.16.756.5.30.1.127.3.10.5 of the CH:EPR value set.

1.6.4.2.4.2.5 Document Administrator Extension

For document administrators the Get X-User Assertion request MUST convey the SAML 2 Identity Assertion retrieved from the Authenticate User transaction response described above. The SAML 2 Identity Assertion MUST be contained in the Web Service security header of the SOAP message.

In the document administrator extension the role claim ("urn:oasis:names:tc:xacml:2.0:subject:role") attribute MUST be code DADM from code system 2.16.756.5.30.1.127.3.10.6 of the CH:EPR value set.

In the document administrator extension the purpose of use claim ("urn:oasis:names:tc:xspa:1.0:subject:purposeofuse") attribute MUST be code NORM from code system 2.16.756.5.30.1.127.3.10.5 of the CH:EPR value set.

1.6.4.2.4.2.6 Patient Extension

For patients the Get X-User Assertion request MUST convey the SAML 2 Identity Assertion retrieved from the Authenticate User transaction response described above. The SAML 2 Identity Assertion MUST be contained in the Web Service security header of the SOAP message.

In the patient extension the role claim ("urn:oasis:names:tc:xacml:2.0:subject:role") attribute MUST be the code PAT from code system 2.16.756.5.30.1.127.3.10.6 of the CH:EPR value set.

In the patient extension the purpose of use claim ("urn:oasis:names:tc:xspa:1.0:subject:purposeofuse") attribute MUST be the code NORM from code system 2.16.756.5.30.1.127.3.10.5 of the CH:EPR value set.

The following optional attributes MAY be added to the <wst:Claims> element of the Get X-User Assertion request in the patient extension¹:

- There MAY be one <Attribute> element with name "urn:e-health-suisse:principal-id". If present, the <AttributeValue> child element MUST convey the EPR-SPID of the patient.
- There MAY be one <Attribute> element with the attribute name "urn:e-health-suisse:principalname". If present, the <AttributeValue> child element MUST convey the name of the patient.

1.6.4.2.4.2.7 Representative Extension

For representatives the Get X-User Assertion request MUST convey the SAML 2 Identity Assertion retrieved from the Authenticate User transaction response described above. The SAML 2 Identity Assertion MUST be contained in the Web Service security header of the SOAP message.

In the representatives extension the role claim ("urn:oasis:names:tc:xacml:2.0:subject:role") attribute MUST be code REP from code system 2.16.756.5.30.1.127.3.10.6 of the CH:EPR value set.

In the representatives extension the purpose of use claim ("urn:oasis:names:tc:xspa:1.0:subject:purposeofuse") attribute MUST be code NORM from code system 2.16.756.5.30.1.127.3.10.5 of the CH:EPR value set.

The following optional attributes MAY be added to the <wst:Claims> element of the Get X-User Assertion request in the representative extension:

- There MAY be one <Attribute> element with name "urn:e-health-suisse:principal-id". If present, the <AttributeValue> child element MUST convey the unique ID of the representative registered in the community data stores.
- There MAY be one <Attribute> element with the attribute name "urn:e-health-suisse:principalname". If present, the <AttributeValue> child element MUST convey the name of the representative registered in the community data stores.

1.6.4.2.4.3 Expected Actions X-Service User

There are no further requirements defined for the X-Service User for the Get X-User Assertion transaction.

1.6.4.2.4.4 Expected Actions X-Assertion Provider

The X-Assertion Provider MUST validate the claims as described in the following sections. If the validation succeeds, the X-Assertion Provider must return SAML 2 Authorization Assertion as defined in section 1.6.4.3.4.2.

In case the validation fails, the X-Assertion Provider must respond with an error message as described in WS-Trust 1.3. The following specialization for the Swiss EPR MUST be applied:

Error that occurred (fault string)	Fault code (fault code)	Remark
The request was invalid or mal- formed	wst:InvalidRequest	MUST be used, if required claims are missing, wrong or if the claims are not according to the extensions defined below.
Authentication failed	wst:FailedAuthentication	MUST be used, if the signature of the SAML 2 Identity Assertion in the security header of the Get X-User Assertion Request is not from a cer- tified identity provider nor from a

¹ While the assistant and technical user extension use the principal claims according to the SAML 2 Delegation Specification, in the patient and representative extension the principal claims have a different meaning as explained in section 1.6.4.2.4.4.

Error that occurred (fault string)	Fault code (fault code)	Remark
		technical user registered in the community as an authorized Document Source.

Table 6: Error and corresponding codes oft the Get X User Assertion transaction

1.6.4.2.4.4.1 Healthcare Professional Extension

In the healthcare professional extension the X-Assertion Provider MUST validate the SAML 2 Identity Assertion conveyed in the security header. The X-Assertion Provider actor MUST proof that the assertion was signed by the claimed User Authentication Provider as registered in the community data stores. In addition the X-Assertion Provider actor must check that the time interval defined in the <Condition> element of the SAML 2 Identity Assertion is neither exceeded nor below the limit.

The SAML 2 Identity Assertion in the security header MAY convey the GLN of the authenticated healthcare professional. If present, the X-Assertion Provider MUST use the GLN from the SAML 2 Identity Assertion in the <NameID> of the subject in the <Assertion> returned with the Get X-User Assertion Response message. If not, the X-Assertion Provider actor MUST query the community data stores to resolve the Name ID of the <Subject> element to the GLN of the healthcare professional to be returned in the <Assertion> with the Get X-User Assertion response message.

In the healthcare professional extension the X-Assertion Provider MUST proof, that the GLN of the healthcare professional is registered in the Provider Information Directory.

The X-Assertion Provider actor MUST query the Healthcare Provider Directory and resolve the GLN of the healthcare professional to all groups including all superior group up to the root level. The X-Assertion Provider actor must add the group IDs and the group names in an ordered sequence to the Get X-User Assertion response message.

1.6.4.2.4.4.2 Assistant Extension

In the assistant extension the X-Assertion Provider MUST validate the SAML 2 Identity Assertion conveyed in the security header. The X-Assertion Provider actor MUST proof that the assertion was signed by the claimed User Authentication Provider as registered in the community data stores. In addition the X-Assertion Provider actor must check that the time interval defined in the <Condition> element of the SAML 2 Identity Assertion is neither exceeded nor below the limit.

The SAML 2 Identity Assertion in the security header MAY convey the GLN of the authenticated assistant. If present, the X-Assertion Provider MUST use the GLN from the SAML 2 Identity Assertion to resolve the attributes conveyed with the <Assertion> in the Get X-User Assertion response message. If not, the X-Assertion Provider actor MUST query the community data stores to resolve the Name ID of the <Subject> element to the GLN of the assistant.

The X-Assertion Provider MUST validate, that the GLN of the assistant is registered in the community data stores and is authorized to act on behalf of the healthcare professional declared in the claim attribute "urn:e-health-suisse:principal-id" of the Get X-User Assertion request.

If present the X-Assertion Provider MUST read the group IDs claimed in the <Attribute> element with name "urn:oasis:names:tc:xspa:1.0:subject:organization-id" from the Get X-User Assertion request and verify the membership of the healthcare professional the assistant is acting on behalf of. If true, the X-Assertion Provider MUST query the Healthcare Provider Directory and resolve the claimed groups and all superior groups up to the root level. The X-Assertion Provider actor must add the group IDs and the group names in an ordered sequence to the Get X-User Assertion response message.

If no groups are claimed in the Get X-User Assertion, the X-Assertion Provider MUST query the Healthcare Provider Directory and resolve the GLN of the healthcare professional to all groups including all superior groups up to the root level. The X-Assertion Provider actor must add the group IDs and the group names in an ordered sequence to the Get X-User Assertion response message.

1.6.4.2.4.4.3 Technical User Extension

In the technical user extension the X-Assertion Provider MUST validate the SAML 2 Identity Assertion conveyed in the security header.

In the technical user extension the X-Assertion Provider MUST use the Name ID of the <Subject> element and query the community data stores for the X.509 certificate registered with the technical user. The X-Assertion Provider actor MUST authenticate the technical user by validating the signature of the Assertion with the certificate registered with the technical user. If present, an optional <KeyInfo> element in the SAML 2 Identity Assertion with a X.509 certificate MUST be ignored by the X-Assertion Provider.

The X-Assertion Provider actor MUST validate, that the Name ID of the <Subject> element of Get X-User Assertion request of the technical user is registered in the community data stores as authorized to act on behalf of the healthcare professional declared in the claim attribute "urn:e-health-suisse:principalid" of the Get X-User Assertion request. In addition the X-Assertion Provider actor must check that the time interval defined in the <Condition> element of the SAML 2 Identity Assertion is neither exceeded nor below the limit.

1.6.4.2.4.4.4 Policy Administrator Extension

In the policy administrator extensions the X-Assertion Provider MUST validate the SAML 2 Identity Assertion conveyed in the security header. The X-Assertion Provider actor MUST proof that the assertion was signed by the claimed User Authentication Provider as registered in the community data stores. In addition the X-Assertion Provider actor must check that the time interval defined in the <Condition> element of the SAML 2 Identity Assertion is neither exceeded nor below the limit.

In the administrator extension the X-Assertion Provider MUST use the Name ID of the <Subject> element in the SAML 2 Identity Assertion from the security header and resolve it to the unique ID of the administrator as registered in community data stores.

1.6.4.2.4.4.5 Document Administrator Extension

See 1.6.4.2.4.4.4

1.6.4.2.4.4.6 Patient Extension

In the patient extension the X-Assertion Provider MUST validate the SAML 2 Identity Assertion conveyed in the security header. The X-Assertion Provider actor MUST proof that the assertion was signed by the claimed User Authentication Provider as registered in the community data stores. In addition the X-Assertion Provider actor must check that the time interval defined in the <Condition> element of the SAML 2 Identity Assertion is neither exceeded nor below the limit.

The X-Assertion Provider MAY accept the principal ID and name claims of a Get X-User Assertion, only if the request is performed by a X-Service User from inside the certified community without further validation. If the request is performed by a X-Service User which is not inside the certification scope of the community, the X-Assertion Provider MUST use the Name ID of the <Subject> element in the SAML 2 Identity Assertion from the security header and resolve it to the EPR-SPID by querying the community data stores.

1.6.4.2.4.4.7 Representative Extension

In the representative extension the X-Assertion Provider MUST validate the SAML 2 Identity Assertion conveyed in the security header. The X-Assertion Provider actor MUST proof that the assertion was signed by the claimed User Authentication Provider as registered in the community data stores. In addition the X-Assertion Provider actor must check that the time interval defined in the <Condition> element of the SAML 2 Identity Assertion is neither exceeded nor below the limit.

The X-Assertion Provider MAY accept the principal ID and name claims of a Get X-User Assertion, only if the request is performed by a X-Service User from inside the certified community without further validation. If the request is performed by a X-Service User which is not inside of the scope of the certified community, the X-Assertion Provider MUST use the Name ID of the <Subject> element in the SAML 2 Identity Assertion from the security header and resolve it to the EPR-SPID of the patient by querying the community data stores.

1.6.4.2.4.5 Message Examples

For message examples see <u>http://www.bag.admin.ch/epra</u>.

1.6.4.2.5 Security Consideration

In the Swiss EPR all actors grouped with the X-Service User must be grouped with ATNA Secure Node or Secure Application Actor. In addition the X-Assertion Provider MUST be grouped with the ATNA Secure Application Actor. This grouping forces the network transactions to utilize mutually authenticated and encrypted TLS or equivalent.

There are no requirements on the audit trail of the Get X-User Assertion transaction in this national extension. Instead there might be inherited requirements from actors grouped with the X-Service User to protocol information from the XUA Assertion in ATNA logs of the transactions.

1.6.4.3 Provide X-User Assertion [ITI-40]

This section describes the national extension for the Swiss EPR of the Provide X-User Assertion [ITI-40] transaction defined in IHE TF 2b.

1.6.4.3.1 Scope

In the Swiss EPR the ITI-40 transaction is used by the X-Service User to convey an assertion to actors grouped with the X-Service Provider in order to enable the enforcement of the access rights as defined in the Federal Act on Electronic Patient Records (EPRA).

1.6.4.3.2 Use Case Roles

Actor: X-Service User

Role: Provides a SAML Authorization Assertion in the Provide X-User Assertion [ITI-40] transaction.

Actor: X-Service Provider

Role: Receives a SAML Authorization Assertion to enable grouped actors to enforce access rights policies.

1.6.4.3.3 Referenced Standards

The following standards are normative for this national extension:

- Security Assertion Markup Language (SAML) V2.0 Technical Overview Committee Draft 02, 25 March 2008 <u>http://docs.oasis-open.org/security/saml/Post2.0/sstc-saml-tech-overview-2.0.pdf</u>
- Web Services Security: SAML Token Profile 1.1 <u>https://docs.oasis-open.org/wss/v1.1/wss-v1.1-spec-os-SAMLTokenProfile.pdf</u>
- Web Services Security: SOAP Message Security 1.1 (WS-Security 2004) https://docs.oasis-open.org/wss/v1.1/wss-v1.1-spec-os-SOAPMessageSecurity.pdf

 OASIS SAML V2.0 Condition for Delegation Restriction Version 1.0 <u>http://docs.oasis-open.org/security/saml/Post2.0/sstc-saml-delegation-cs-01.pdf</u>

1.6.4.3.4 Interaction Diagrams

1.6.4.3.4.1 Trigger Events

The Provide X-User Assertion transaction MUST be executed when an X-Service User actor aims to request a protected resource from an actor grouped with the X-Service Provider, which enforces authorization.

1.6.4.3.4.2 Message Semantics

A SAML 2.0 Authorization Assertion MUST be conveyed in the WS-Security SOAP Header of transaction request messages to communicate entity attributes as described in the Provide X-User Assertion [ITI-40] in ITI TF-2b.

The EPR SAML 2.0 Authorization Assertion MUST contain child elements <lssuer>, <Signature>, <Subject>, <Conditions>, <AuthnStatement> and <AttributeStatement>. The <AttributeStatement> element carries a number of attributes that reflect the identity claims being made.

The EPR requires the following details to be conveyed within the <Assertion>:

The <lssuer> element indicates the system that issued the token and therefore confirms that the identified user was properly authenticated and that the attributes included in the token are accurate. For further details see [SAML 2.0].

The <Signature> element conveys a X.509 signature created by the X-Assertion Provider actor to guaranty the confidentiality of the claims being made and unaltered content of the assertion. For further details see [SAML 2.0].

The <Subject> element identifies the Requester Entity. This element MUST contain a SAML 2.0 <NameID> child element with the format attribute "urn:oasis:names:tc:SAML:2.0:nameid-format:persistent" in all extensions. The further requirements depend on the extension and are defined in the corresponding sections.

The <Subject> element MAY have a second child element <SubjectConfirmation> with the following attribute: @Method="urn:oasis:names:tc:SAML:2.0:cm:bearer". The further requirements on this element depend on the extension and are defined in the corresponding sections.

The <Conditions> element specifies a validity period (timestamps) to prevent "replay" of the assertion while attributes MAY have changed. The time period is not specified in this national extension and must be chosen according to the regulations of the community. An audience restriction (urn:e-health-suisse:token-audience:all-communities) specifies the intended recipient or system the assertion MUST be valid for. The reuse of the token (signed SAML identity assertion) MAY be denied by setting a <One-TimeUse> element. For further details see [SAML 2.0].

The further requirements on this element depend on the extension and are defined in the corresponding sections.

The <AuthnStatement> element specifies the authentication procedure by which the entity's identity (e.g. a user) was verified. For further details see [SAML 2.0].

The <AttributeStatement> element identifies the Requester Entity's attributes / identity claims. The following requirements hold for the <Attribute> child elements:

- There MUST be one <Attribute> element with the name attribute
 "urn:oasis:names:tc:xspa:1.0:subject:subject-id". The <AttributeValue> child element MUST
 convey the subject's real world name as plain text as defined by IHE XUA in all extensions.
- There MUST be one <Attribute> element with the name attribute
 "urn:oasis:names:tc:xacml:2.0:subject:role". The <AttributeValue> child element MUST convey
 a coded value of the subject's role.

- There MUST be one or more <Attribute> elements with the name attribute
 "urn:oasis:names:tc:xspa:1.0:subject:organization-id". The <AttributeValue> child element
 MUST convey the ID of the subject's organization or group registered in the HPD or empty, if
 not known.
- There MUST be one or more <Attribute> elements with the name attribute: "urn:oasis:names:tc:xspa:1.0:subject:organization". The <AttributeValue> child element MUST convey a plain text the subject's organization name as registered in the HPD or empty, if not known.
- There MUST be one <Attribute> element with the name attribute: "urn:oasis:names:tc:xacml:2.0:resource:resource-id". The <AttributeValue> MUST convey the EPR-SPID identifier of the patient's record and the patient assigning authority formatted in CX syntax as specified in the XUA profile.
- There MUST be one <Attribute> element with the name attribute: "urn:oasis:names:tc:xspa:1.0:subject:purposeofuse". The <AttributeValue> child element MUST convey a coded value of the current transaction's purpose of use.

1.6.4.3.4.2.1 Heathcare Professional Extension

In the healthcare professional extension the following requirements hold for the <Subject> element of the <Assertion>:

• The <NameID> child element of the <Subject> MUST contain the GLN of the subject with name qualifier attribute set to "urn:gs1:gln".

In the healthcare professional extension the following requirements hold for the <AttributeStatement> element of the <Assertion>:

- The role attribute ("urn:oasis:names:tc:xacml:2.0:subject:role") must be code HCP from code system 2.16.756.5.30.1.127.3.10.6 of the CH:EPR value set.
- The organization ID attribute ("urn:oasis:names:tc:xspa:1.0:subject:organization-id") MUST convey the identifiers of the organizations or groups the subject is assigned to. The identifiers MUST be OID in the format of URN as registered in the healthcare provider directory.
- The organization attribute ("urn:oasis:names:tc:xspa:1.0:subject:organization") of the <AttributeStatement> MUST convey the name of the organizations or groups the subject is a member of.
- The purpose of use attribute ("urn:oasis:names:tc:xspa:1.0:subject:purposeofuse") of the <AttributeStatement> MUST be either code NORM or EMER from code system 2.16.756.5.30.1.127.3.10.5 of the CH:EPR value set.

1.6.4.3.4.2.2 Assistant Extension

The assistant extension uses the SAML 2 Condition for Delegation Restriction Version 1.0 to manage the relationship between the assistant and the healthcare professional the assistant is acting on behalf of.

In the assistant extension the following requirements hold for the <Subject> element of the <Assertion>:

- The <NameID> child element of the <Subject> element MUST contain the GLN of the subject (responsible healthcare professional) with name qualifier attribute set to "urn:gs1:gln".
- The <SubjectConfirmation> element MUST contain a <NameID> child element. The <NameID> element must convey the GLN of the assistant with name qualifier attribute set to "urn:gs1:gln".
- The <SubjectConfirmation> element MUST contain a <SubjectConfirmationData> child element with one <AttributeStatement> which conveys the assistant real name as plain text in an <Attribute> with name "urn:oasis:names:tc:xspa:1.0:subject:subject-id".

In the assistant extension the <Assertion> must contain a <Conditions> element conveying the relation of the assistant to the healthcare professional the assistant is acting on behalf of. The following requirements hold for the <Conditions> element:

- The NotBefore and NotOnOrAfter attributes of the <Conditions> element MUST define a valid time interval.
- The <Conditions> element MUST contain a <AudienceRestriction> element coveying a single <Audience> child element with the value set to "urn:e-health-suisse:token-audience:all-communities".
- The <Conditions> element MUST contain a single <Condition> element with Type-Attribute "DelegationRestrictionType". The <Condition> element must contain a single <Delegate> element with a <NameID> child element. The <NameID> element must have a Format attribute with value "urn:oasis:names:tc:SAML:2.0:nameid-format:persistent" and a NameQualifier attribute with value "urn:gs1:gln" conveying the GLN of the assistant.

In the assistant extension the following requirements hold for the <AttributeStatement> element of the <Assertion>:

- The role attribute ("urn:oasis:names:tc:xacml:2.0:subject:role") of the <AttributeStatement> must be code HCP from code system 2.16.756.5.30.1.127.3.10.6 of the CH:EPR value set.
- The organization ID attribute ("urn:oasis:names:tc:xspa:1.0:subject:organization-id") of the <AttributeStatement> MUST convey the identifiers of the organizations or groups the subject is assigned to. The identifier MUST be OID in the format of URN as registered in the healthcare provider directory.
- The organization attribute ("urn:oasis:names:tc:xspa:1.0:subject:organization") of the <AttributeStatement> MUST convey the name of the organizations or groups the subject is assigned to.
- The purpose of use attribute ("urn:oasis:names:tc:xspa:1.0:subject:purposeofuse") of the <AttributeStatement> MUST be either code NORM or EMER from code system 2.16.756.5.30.1.127.3.10.5 of the CH:EPR value set.

1.6.4.3.4.2.3 Technical User Extension

The technical user extension uses the SAML 2 Condition for Delegation Restriction Version 1.0 to manage the relationship between the technical user and the healthcare professional the technical user is acting on behalf of.

In the technical user extension the following requirements hold for the <Subject> element of the <Assertion>:

- The <NameID> child element of the <Subject> element MUST contain the GLN of the subject (responsible healthcare professional) with name qualifier attribute set to "urn:gs1:gln".
- The <SubjectConfirmation> element MUST contain a <NameID> child element. The <NameID> element must convey the unique ID the technical user is registered within the community and NameQualifier "urn:e-health-suisse:technical-user-id".

In the technical user extension the <Assertion> must contain a <Conditions> element conveying the relation of the technical user to the healthcare professional the technical user is acting on behalf of. The following requirements hold for the <Conditions> element:

- The NotBefore and NotOnOrAfter attributes of the <Conditions> element MUST define a valid time interval.
- The <Conditions> element MUST contain a <AudienceRestriction> element coveying a single <Audience> child element with the value set to "urn:e-health-suisse:token-audience:all-communities".
- The <Conditions> element MUST contain a single <Condition> element with Type-Attribute "DelegationRestrictionType". The <Condition> element must contain a single <Delegate> element with a <NameID> child element. The <NameID> element must have a Format attribute

with value "urn:oasis:names:tc:SAML:2.0:nameid-format:persistent" and a NameQualifier attribute with value "urn:e-health-suisse:technical-user-id" conveying the unique ID the technical user is registered with in the community.

In the technical user extension the following requirements hold for the <AttributeStatement> element of the <Assertion>:

- The role attribute ("urn:oasis:names:tc:xacml:2.0:subject:role") of the <AttributeStatement> must be code HCP from code system 2.16.756.5.30.1.127.3.10.6 of the CH:EPR value set.
- The organization ID attribute ("urn:oasis:names:tc:xspa:1.0:subject:organization-id") MUST convey the identifiers of the organizations or groups the subject (i.e. the responsible healthcare professional) is assigned to. The identifier MUST be OID in the format of URN as registered in the healthcare provider directory.
- The organization attribute ("urn:oasis:names:tc:xspa:1.0:subject:organization") MUST convey the names of the organizations or groups the subject is assigned to.
- The purpose of use attribute ("urn:oasis:names:tc:xspa:1.0:subject:purposeofuse") MUST be code AUTO from code system 2.16.756.5.30.1.127.3.10.5 of the CH:EPR value set.

1.6.4.3.4.2.4 Policy Administrator Extension

In the policy administrator extension the following requirements hold for the <Subject> element of the <Assertion>:

• The <NameID> child element of the <Subject> element MUST contain the unique ID the administrator is registered with in the community and the name qualifier attribute set to "urn:e-healthsuisse:policy-administrator-id".

In the policy administrator extension the following requirements hold for the <AttributeStatement> element of the <Assertion>:

- The role attribute ("urn:oasis:names:tc:xacml:2.0:subject:role") must be code PADM from code system 2.16.756.5.30.1.127.3.10.6 of the CH:EPR value set.
- The organization ID attribute ("urn:oasis:names:tc:xspa:1.0:subject:organization-id") element MUST be empty.
- The organization attribute ("urn:oasis:names:tc:xspa:1.0:subject:organization") element MUST be empty.
- The purpose of use attribute ("urn:oasis:names:tc:xspa:1.0:subject:purposeofuse") attribute MUST be code NORM from code system 2.16.756.5.30.1.127.3.10.5 of the CH:EPR value set.

1.6.4.3.4.2.5 Document Administrator Extension

In the document administrator extension the following requirements hold for the <Subject> element of the <Assertion>:

• The <NameID> child element of the <Subject> element MUST contain the unique ID the administrator is registered with in the community and the name qualifier attribute set to "urn:e-healthsuisse:document-administrator-id".

In the document administrator extension the following requirements hold for the <AttributeStatement> element of the <Assertion>:

- The role attribute ("urn:oasis:names:tc:xacml:2.0:subject:role") must be code DADM from code system 2.16.756.5.30.1.127.3.10.6 of the CH:EPR value set.
- The organization ID attribute ("urn:oasis:names:tc:xspa:1.0:subject:organization-id") element MUST be empty.
- The organization attribute ("urn:oasis:names:tc:xspa:1.0:subject:organization") element MUST be empty.
- The purpose of use attribute ("urn:oasis:names:tc:xspa:1.0:subject:purposeofuse") attribute MUST be code NORM from code system 2.16.756.5.30.1.127.3.10.5 of the CH:EPR value set.

1.6.4.3.4.2.6 Patient Extension

In the patient extension the following requirements hold for the <Subject> element of the <Assertion>:

• The <NameID> child element of the <Subject> element MUST contain the EPR-SPID of the patient with name qualifier attribute set to "urn:e-health-suisse:2015:epr-spid".

In the patient extension the following requirements hold for the <AttributeStatement> element of the <Assertion>:

- The role attribute ("urn:oasis:names:tc:xacml:2.0:subject:role") must be code PAT from code system 2.16.756.5.30.1.127.3.10.6 of the CH:EPR value set.
- The organization ID attribute ("urn:oasis:names:tc:xspa:1.0:subject:organization-id") element MUST be empty.
- The organization attribute ("urn:oasis:names:tc:xspa:1.0:subject:organization") element MUST be empty.
- The purpose of use attribute ("urn:oasis:names:tc:xspa:1.0:subject:purposeofuse") MUST be code NORM from code system 2.16.756.5.30.1.127.3.10.5 of the CH:EPR value set.

1.6.4.3.4.2.7 Representative Extension

In the representative extension the following requirements hold for the <Subject> element of the <Assertion>:

• The <NameID> child element of the <Subject> element MUST contain the unique ID the representative is registered with in the community and the name qualifier attribute set to "urn:e-healthsuisse:representative-id".

In the representative extension the following requirements hold for the <AttributeStatement> element of the <Assertion>:

- The role attribute ("urn:oasis:names:tc:xacml:2.0:subject:role") must be code REP from code system 2.16.756.5.30.1.127.3.10.6 of the CH:EPR value set.
- The organization ID attribute ("urn:oasis:names:tc:xspa:1.0:subject:organization-id") element MUST be empty.
- The organization attribute ("urn:oasis:names:tc:xspa:1.0:subject:organization") element MUST be empty.
- The purpose of use attribute ("urn:oasis:names:tc:xspa:1.0:subject:purposeofuse") MUST be code NORM from code system 2.16.756.5.30.1.127.3.10.5 of the CH:EPR value set.

1.6.4.3.4.3 Expected Actions X-Service User

There are no further requirements defined for the X-Service User in the Provide X-User Assertion [ITI-40] transaction beyond those defined in the IHE XUA Profile.

1.6.4.3.4.4 Expected Actions X-Service Provider

There are no further requirements defined for the X-Service Provider in the Provide X-User Assertion [ITI-40] transaction beyond those defined in the IHE XUA Profile.

1.6.4.3.4.5 Message Examples

For message examples see <u>http://www.bag.admin.ch/epra</u>.

1.6.4.3.5 Security Consideration

The SAML 2 Authorization Assertion must be protected against confidentiality risks. In the Swiss EPR all actors grouped with the X-Service User and X-Service Provider are required to be grouped with ATNA Secure Node or Secure Application Actor. This grouping forces the network transactions to utilize mutually authenticated and encrypted TLS or equivalent.

There are no requirements on the audit trail of the Provide X-User Assertion transaction in this national extension. Instead there might be inherited requirements from actors grouped with the X-Service User or X-Service Provider to protocol information from the XUA Assertion in ATNA logs of the transactions.

1.6.4.3.5.1 Specifying ActiveParticipants in ATNA records

Whenever a transaction was secured by XUA, the corresponding ATNA record MUST include the following set of <ActiveParticipant> elements related to involved users:

- The first element MUST be built according to IHE XUA requirements described in ITI TF-2b:3.40.4.2 (with or without subject role specification).
- The second element describes the main user (the subject of the XUA assertion) and MUST have the following contents:

Attribute	Sub-element	Description Source of data in the XUA assertion	
@UserID		ID of the user: GLN for a HCP, EPR-SPID for the patient, or the ID of the representative.Text contents of the element /Assertion/Sub- ject/NameID	
@UserName		Real-world name of the user Text contents of the element /Assertion/AttributeStatement/Attribute[@Name="urn:oa-sis:names:tc:xspa:1.0:subject:sub-ject-id"]/AttributeValue	
RoleIDCode		Role of the user	
	@csd-code	Role code	Contents of the attribute /Assertion/Attrib- uteStatement/Attribute[@Name=" urn:oasis:names:tc:xacml:2.0:sub- ject:role"]/AttributeValue/Role/@code
	@codeSys- temName	Coding system OID of the role code Contents of the attribute /Assertion/A uteStatement/Attribute[@Name= urn:oasis:names:tc:xacml:2.0: ject:role"]/At- tributeValue/Role/@codeSystem	
	@original- Text	Description of the role	Contents of the attribute/Assertion/Attrib- uteStatement/Attribute[@Name=" urn:oasis:names:tc:xacml:2.0:sub- ject:role"]/AttributeValue/Role/@dis- playName

Table 7: Required attributes of the second <ActiveParticipant> element of the ATNA record

The third element is required, if some other person acted on behalf of the main user, and MUST have the following contents:

Attribute	Sub-ele- ment	Description	Source of data in the XUA assertion / data derivation rule	
@UserID		ID of the assistant or technical user	Text contents of the element /Assertion/Sub- ject/SubjectConfirmation/NameID	
@UserName		Real-world name of the assistant or technical user	Text contents of the element /Assertion/Sub- ject/SubjectConfirmation/SubjectCon- firmationData/AttributeStatement/At- tribute[@Name="urn:oa- sis:names:tc:xspa:1.0:subject:sub- ject-id"]/AttributeValue	
RoleIDCode		Role of the assistant or te	echnical user	
	@csd-code	Role code	 ASS, if the role of the main user is HCP and //SubjectConfirma- tion/Nameld/@NameQualifier is "urn:gs1:gln". TCU, if the role of the main user is HCP and //SubjectConfirma- tion/Nameld/@NameQualifier is "urn:e- health-suisse:technical-user-id". 	
	@codeSys- temName	Coding system OID of the role code	Fixed value 2.16.756.5.30.1.127.3.10.6	
	@origi- nalText	Description of the role	According to the role code	

Table 8: Attributes of the third <ActiveParticipant> element of the ATNA record

Examples for various combinations of human users:

HCP, identified by GLN:

ASS representing HCP, both identified by GLN:

```
<ActiveParticipant UserID="alias2&lt;76010000000000hcpportal.demo.org&gt;"
UserName="alias2<7601000000000hcpportal.demo.org&gt;">
<RoleIDCode csd-code="HCP" codeSystemName="2.16.756.5.30.1.127.3.10.6"
originalText="Healthcare Professional" />
</ActiveParticipant>
<ActiveParticipant UserID="760100000000" UserName="Dr. Hans Muster">
<RoleIDCode csd-code="HCP" codeSystemName="2.16.756.5.30.1.127.3.10.6"
originalText="Healthcare Professional" />
</ActiveParticipant>
<ActiveParticipant>
<ActiveParticipant UserID="760100000001" UserName="Hannelore Fleissig">
<RoleIDCode csd-code="ASS" codeSystemName="2.16.756.5.30.1.127.3.10.6"
originalText="Healthcare Professional" />
</ActiveParticipant>
<ActiveParticipant UserID="760100000001" UserName="Hannelore Fleissig">
<RoleIDCode csd-code="ASS" codeSystemName="2.16.756.5.30.1.127.3.10.6"
originalText="Assistant" />
</ActiveParticipant>
```

PAT, identified by EPR-SPID:

REP representing PAT, REP identified by uuid:

```
<ActiveParticipant UserID="&lt;761337611234567897@patientpor-
tal.demo.org>"
UserName="<761337611234567897@patientportal.demo.org&gt;"/>
<ActiveParticipant UserID="uuid:7edca82f-054d-47f2-a032-9b2a5b5186c1"
UserName="Peter Representative">
<RoleIDCode csd-code="REP" codeSystemName="2.16.756.5.30.1.127.3.10.6"
originalText="Representative" />
</ActiveParticipant>
```

PADM, identified by uuid:

DADM, identified by uuid:

TCU identified by software ID, HCP identified by GLN:

```
<RoleIDCode csd-code="TCU" codeSystemName="2.16.756.5.30.1.127.3.10.6"
originalText="Technical User" />
</ActiveParticipant>
```

1.7 Requirements on PIXv3 for Patient Identity Feed

This section corresponds to the transaction Patient Identity Feed HL7 V3 [ITI-44] of the IHE IT Infrastructure Technical Framework. This transaction is used by the Patient Identity Source, Patient Identifier Cross-reference Manager and Document Registry Actors. With the PIXv3 Patient Identity Feed a primary system can register a local identifier within the MPI.

1.7.1 Message Semantics

1.7.1.1 Major Components of the Patient Registry Record Added/Revised Messages

Message Information Model

The Message Information Model for both the Patient Activate and Patient Revise messages, as it is described in IHE ITI TF-2b, Table 3.44.4.1.2-1 is further restricted for use in an MPI within the EPR on the following attributes:

PRPA_HD201301IHE Pa- tient Activate/Revise	This HMD extract defines the message used to report that a new patient record was added, or a patient record was updated. Derived from Figure 3.44.4.1.2-1 (PRPA_RM201301IHE)	Swiss National Extension
Patient	The primary record for the focal person in a Patient Ide	entity Source.
classCode [11] (M) Patient (CS) {CNE:PAT}	Structural attribute; this is a "patient" role.	No further refinement.
id [1*] (M) Patient (SET <ii>)</ii>	Identifiers designated by this patient identity source for the focal person.	No further refinement.
statusCode [11] Patient (CS) {CNE:active, fixed value= "active"}	A value specifying the state of this record in a patient registry (based on the RIM role class state-machine). This record is active.	No further refinement.
confidentialityCode [0*] Patient (SET <ce>) {CWE:Confidentiality}</ce>	atient (SET <ce>)</ce>	
veryImportantPerson- Code [01]A code specifying the patient's special status granted by the scoper organization, often resulting in pre- ferred treatment and special considerations. Exam- ples include board member, diplomat.		No further refinement.
Person	A subtype of LivingSubject representing a human being. At least Person.name or F tient.id must be non-null.	
classCode [11] (M) Person (CS) {CNE:PSN, fixed value= "PSN"}		No further refinement.
determinerCode [11] (M) Person (CS) {CNE:IN- STANCE, fixed value= "INSTANCE"}	Structural attribute; this is a specific person.	No further refinement.

name [1*] Person (BAG <pn>)</pn>	Name(s) for this person.	The birth name is passed with the qualifier BR (HL7V3_Edi- tion2012/infrastructure/ datatypes_r2/datatypes_r2.ht ml#dt-DSET).
telecom [0*] Person (BAG <tel>)</tel>	Telecommunication address(es) for communicating with this person.	No further refinement.
administrativeGen- derCode [01] Person (CE) {CWE:Admi- nistrativeGender}	A value representing the gender (sex) of this person. Note: this attribute does not include terms related to clinical gender which is a complex physiological, ge- netic and sociological concept that requires multiple observations in order to be comprehensively de- scribed.	No further refinement.
birthTime [01] Person (TS)	The date and time this person was born.	No further refinement.
deceasedInd [01] Person (BL)	An indication that this person is dead.	No further refinement.
deceasedTime [01] Person (TS)	The date and time this person died.	No further refinement.
multipleBirthInd [01] Person (BL)	An indication that this person was part of a multiple birth.	No further refinement.
multipleBirthOrderNumber [01] Person (INT)	The order in which this person was born if part of a multiple birth.	No further refinement.
addr [0*] Person (BAG <ad>)</ad>	Address(es) for corresponding with this person.	No further refinement.
maritalStatusCode [01] Person (CE) {CWE:MaritalStatus}	A value representing the domestic partnership status of this person.	No further refinement.
religiousAffiliationCode [01] Person (CE) {CWE:ReligiousAffiliation}	A value representing the primary religious preference of this person.	MUST NOT be used.
raceCode [0*] Person (SET <ce>) {CWE:Race}</ce>	A set of values representing the races of this person.	MUST NOT be used.
ethnicGroupCode [0*] Person (SET <ce>) {CWE:Ethnicity}</ce>	A set of values representing the ethnic groups of this person.	MUST NOT be used.
OtherIDs	Used to capture additional identifiers for the person such as a Drivers' license or Social Security Number. Please see notes above in the Major Components section on the use of OtherIDs.	If patient is already registered in a community, the MPI-PID MUST be provided here. The EPR-SPID MAY be added here.
classCode [11] (M) Role (CS) {CNE:ROL}	Structural attribute. This can be any specialization of "role" except for Citizen, or Employee.	No further refinement.
id [1*] (M) Role (SET <ii>)</ii>	One or more identifiers issued to the focal person by the associated scopingOrganization (e.g., a Driver's License number issued by a DMV).	No further refinement.

PersonalRelationship	A personal relationship between the focal living subject and another living subject.	
classCode [11] (M) Role (CS) {CNE:PRS, fixed value= "PRS"}	Structural attribute; this is a "personal relationship" role.	No further refinement.
id [0*] Role (SET <ii>)</ii>	Identifier(s) for this personal relationship.	No further refinement.
code [11] (M) Role (CE) {CWE:PersonalRela- tionshipRoleType}	A required value specifying the type of personal rela- tionship between the relationshipHolder and the scoping living subject drawn from the PersonalRela- tionshipRoleType domain, for example, spouse, par- ent, unrelated friend.	MUST NOT be used.
statusCode [01] Role (CE) {CWE:RoleSta- tus}	A value specifying the state of this personal relation- ship (based on the RIM Role class state- machine), for example, following divorce a spouse relationship would be "terminated".	No further refinement.
effectiveTime [01] Role (IVL <ts>)</ts>	An interval of time specifying the period during which this personal relationship is in effect, if such time is applicable and known.	No further refinement.
Citizen	Used to capture person information relating to citizenship.	
classCode [11] (M) Role (CS) {CNE:CIT, fixed value= "CIT"}	Structural attribute; this is a "citizen" role.	No further refinement.
id [0*] Role (SET <ii>)</ii>	Identifier(s) for the focal person as a citizen of a na- tion.	No further refinement.
effectiveTime [01] Employee (IVL <ts>)</ts>	An interval of time specifying the period during which this employment relationship is in effect, if such time limit is applicable and known.	No further refinement.
Nation	A politically organized body of people bonded by territory and known as a nation.	
classCode [11] (M) Organization (CS) {CNE:NAT, fixed value= "NAT"}	Structural attribute; this is a 'nation' type of entity.	No further refinement.
determinerCode [11] (M) Organization (CS) {CNE:INSTANCE, fixed value= "INSTANCE"}	Structural attribute; this is a specific entity.	No further refinement.
code [11] (M) Organization (CD) {CWE:NationEntityType}	A value that identifies a nation state.	No further refinement.
name [01] Organization (ON)	A non-unique textual identifier or moniker for this na- tion.	No further refinement.
Employee	A relationship of the focal person with an organization to receive wages or salary. The purpose of this class is to identify the type of relationship the employee has to the employer rather than the nature of the work actually performed. For example, it can be used to capture whether the person is a Military Veteran or not.	
classCode [11] (M) Employee (CS) {CNE:EMP}	Structural attribute; this is an "employee" role.	No further refinement.

statusCode [01] Employee (CS) {CNE:RoleStatus}	A value specifying the state of this employment rela- tionship (based on the RIM Role class state-ma- chine), for example, active, suspended, terminated.	No further refinement.
statusCode [01] Em- ployee (CS) {CNE:RoleStatus}	A value specifying the state of this employment rela- tionship (based on the RIM Role class state-ma- chine), for example, active, suspended, terminated.	No further refinement.
effectiveTime [01] Em- ployee (IVL <ts>)</ts>	An interval of time specifying the period during which this employment relationship is in effect, if such time limit is applicable and known.	No further refinement.
occupationCode [01] Employee (CE) {CWE:EmployeeOccupa- tionCode}	A code qualifying the classification of kind-of-work based upon a recognized industry or jurisdictional standard. OccupationCode is used to convey the per- son's occupation as opposed to jobClassCode (not used in this transaction) which characterizes this par- ticular job. For example, it can be used to capture whether the person is a Military Veteran or not.	No further refinement.
BirthPlace	The birthplace of the focal living subject.	
classCode [11] (M) Birthplace (CS) {CNE:BIRTHPL}	Structural attribute; this is a "birthplace" role.	No further refinement.
id [0*] Birthplace (SET <ii>)</ii>	A living subjecst's birth place represented by a unique identifier.	No further refinement.
addr [0*] Patient (BAG <ad>)</ad>	A living subject's birth place represented as an ad- dress. Note: Either BirthPlace.addr or an associated Place.name must be valued.	No further refinement.
classCode [11] (M) Birth- place (CS) {CNE:BIRTHPL}	Structural attribute; this is a "birthplace" role	No further refinement.
LanguageCommunica- tion	A language communication capability of the focal person	
languageCode [11] (M) LanguageCommunication (CE) {CWE:HumanLan- guage}	A value representing a language for which the focal person has some level of proficiency for written or spoken communication. Examples: Spanish, Italian, German, English, American Sign.	No further refinement.
preferenceInd [01] LanguageCommunication (BL)	An indicator specifying whether or not this language is preferred by the focal person for the associated mode.	No further refinement.
ployee (IVL <ts>) occupationCode [01] Employee (CE) {CWE:EmployeeOccupa- tionCode} BirthPlace classCode [11] (M) Birthplace (CS) {CNE:BIRTHPL} id [0*] Birthplace (SET<ii>) addr [0*] Patient (BAG<ad>) classCode [11] (M) Birth- place (CS) {CNE:BIRTHPL} LanguageCommunica- tion languageCode [11] (M) LanguageCommunication (CE) {CWE:HumanLan- guage} preferenceInd [01] LanguageCommunication</ad></ii></ts>	 this employment relationship is in effect, if such time limit is applicable and known. A code qualifying the classification of kind-of-work based upon a recognized industry or jurisdictional standard. OccupationCode is used to convey the person's occupation as opposed to jobClassCode (not used in this transaction) which characterizes this particular job. For example, it can be used to capture whether the person is a Military Veteran or not. The birthplace of the focal living subject. Structural attribute; this is a "birthplace" role. A living subjecst's birth place represented by a unique identifier. A living subject's birth place represented as an address. Note: Either BirthPlace.addr or an associated Place.name must be valued. Structural attribute; this is a "birthplace" role A language communication capability of the focal person has some level of proficiency for written or spoken communication. Examples: Spanish, Italian, German, English, American Sign. An indicator specifying whether or not this language is preferred by the focal person for the associated 	No further refinement. on No further refinement.

Table 9: Patient Active and Revise Model Attributes

1.8 Requirements on PIXv3 for Patient Identifier Cross-reference Query

This section corresponds to transaction PIXv3 Query [ITI-45] of the IHE IT Infrastructure Technical Framework. This transaction is used by the Patient Identifier Cross-reference Consumer and Patient Identifier Cross-reference Manager Actors. With the PIXv3 Query a primary system can query with the local identifier the MPI and get the corresponding MPI-PID and the EPR-SPID.

1.8.1 Message Semantics

1.8.1.1 Major Components of the Patient Registry Query by Identifier

DataSource Parameter

This parameter specifies the assigning authority/authorities of the Patient Identity Domain(s) whose identifiers need to be returned. The DataSource Parameter MUST be specified to the assigning authority/authorities of the MPI-PID in the affinity domain. No other assigning authority/authorities MUST be used. See also ITI TF-2b, chapter 3.45.4.1.2.1

1.8.2 Return Corresponding Identifiers

1.8.2.1 Major Components of the Get Corresponding Identifiers Query Response

The otherId MUST contain the EPR-SPID. See also ITI TF-2b, chapter 3.45.4.2.2.1

In this transaction, however, the Patient Identity Cross-Reference Manager has also the option to send all identifiers in the id attributes of the Patient class. If the EPR-SPID is present in the Patient class, the following requirement is imposed on the Patient.id attribute:

Patient.id containing the EPR-SPID SHALL be identical to the EPR-SPID in OtherIDs.id.

1.9 Requirements on PDQv3 for Patient Demographics Query

This section corresponds to Patient Demographics Query HL7 V3 transaction [ITI-47] of the IHE Technical Framework. This transaction is used by the Patient Demographics Consumer and Patient Demographics Supplier Actors.

1.9.1 Message Semantics

1.9.1.1 Major Components of the Patient Registry Query by Demographics

The PatientTelecom Query Parameter MUST NOT be used.

1.9.2 Patient Demographics Query Response

1.9.2.1 Expected Actions

The Patient Demographics Supplier shall perform the matching of patient data based on the query parameter values it receives. The information provided by the Patient Demographics Supplier to Patient Demographics Consumers is a list of possible matching patients from the patient information source associated with the value that the Consumer sent in the Device class of the transmission wrapper of the query message. See also IHE ITI TF-2b, chapter 3.47.4.2.3.

The Message Information Model for both the Patient Registry Find Candidates Response messages, as it is described in IHE ITI TF-2b, Table 3.47.4.2.2-8: is further restricted for use in an MPI within the EPR on the following attributes:

PRPA_HD201310IHE Patient Regis- try Find Candidates Response	This HMD extract defines the message used to return records from a patient registry in response to a Find Candi- dates Query. Derived from Figure 3.47.4.2.2-1 (PRPA_RM201310IHE)	
Patient	The primary record for the focal person in a Patient Demographics Supplier.	
classCode [11] (M) Patient (CS) {CNE:PAT}	Structural attribute; this is a "patient" role.	No further refinement.

id [1*] (M) Patient (SET <ii>)</ii>	Patient identifiers. Patient Identifiers from different Identity Domains may be con- tained either here, or in the OtherIDs.id attributes, but not in both places. At least one Patient Identifier shall be present in this attribute.	No further refinement. Note: The EPR-SPID should be added in OtherIDs.id.
statusCode [11] Patient (CS) {CNE:active, fixed value= "active"}	A value specifying the state of this rec- ord in a patient registry (based on the RIM role class state-machine). This rec- ord is active.	No further refinement.
confidentialityCode [0*] Patient (SET <ce>) {CWE:Confidenti- ality}</ce>	Value(s) that control the disclosure of in- formation about this living subject as a patient.	No further refinement.
veryImportantPersonCode [01] Patient (CE) {CWE:PatientImpor- tance}	A code specifying the patient's special status granted by the scoper organiza- tion, often resulting in preferred treat- ment and special considerations. Exam- ples include board member, diplomat.	No further refinement.
Person	A subtype of LivingSubject representing a human being either Per- son.name orPatient.id must be non-null.	
classCode [11] (M) Person (CS) {CNE:PSN, fixed value= "PSN"}	Structural attribute; this is a "person" en- tity.	No further refinement.
determinerCode [11] (M) Person (CS) {CNE:INSTANCE, fixed value= "INSTANCE"}	Structural attribute; this is a specific per- son.	No further refinement.
name [1*] Person (BAG <pn>)</pn>	Name(s) for this person.	The birth name is passed with the qualifier BR (HL7V3_Edi- tion2012/ infrastruc- ture/datatypes_r2/ datatypes_r2.html#dt-DSET).
telecom [0*] Person (BAG <tel>)</tel>	Telecommunication address(es) for com- municating with this person.	No further refinement.
administrativeGenderCode [01] Person (CE) {CWE:Administrative- Gender}	A value representing the gender (sex) of this person. Note: this attribute does not include terms related to clinical gender which is a complex physiological, genetic and sociological concept that requires multiple observations in order to be com- prehensively described.	No further refinement.
birthTime [01] Person (TS)	The date and time this person was born.	No further refinement.
deceasedInd [01] Person (BL)	An indication that this person is dead.	No further refinement.
deceasedTime [01] Person (TS)	The date and time this person died.	No further refinement.
multipleBirthInd [01] Person (BL)	An indication that this person was part of a multiple birth.	No further refinement.
multipleBirthOrderNumber [01] Person (INT)	The order in which this person was born if part of a multiple birth.	No further refinement.
addr [0*] Person (BAG <ad>)</ad>	Address(es) for corresponding with this person.	No further refinement.

maritalStatusCode [01] Person (CE) {CWE:MaritalStatus}	A value representing the domestic part- nership status of this person.	No further refinement.
religiousAffiliationCode [01] Person (CE) {CWE:ReligiousAffilia- tion}	A value representing the primary reli- gious preference of this person.	MUST NOT be used.
raceCode [0*] Person (SET <ce>) {CWE:Race}</ce>	A set of values representing the races of this person.	MUST NOT be used.
ethnicGroupCode [0*] Person (SET <ce>) {CWE:Ethnicity}</ce>	A set of values representing the ethnic groups of this person.	MUST NOT be used.
OtherIDs	Used to capture additional identifiers for the person such as a Drivers' license or Social Security Number.	The EPR-SPID MAY be added here.
classCode [11] (M) Role (CS) {CNE:ROL}	Structural attribute. This can be any spe- cialization of "role" except for Citizen, or Employee.	No further refinement.
id [1*] (M) Role (SET <ii>)</ii>	One or more identifiers issued to the fo- cal person by the associated scop- ingOrganization (e.g., identifiers from a different Patient Identity Domain).	No further refinement.
PersonalRelationship	A personal relationship between the focal ing subject.	living subject and another liv-
classCode [11] (M) Role (CS) {CNE:PRS, fixed value= "PRS"}	Structural attribute; this is a "personal re- lationship" role.	No further refinement.
id [0*] Role (SET <ii>)</ii>	Identifier(s) for this personal relationship.	No further refinement.
code [11] (M) Role (CE) {CWE:PersonalRelationshipRole- Type}	A required value specifying the type of personal relationship between the rela- tionshipHolder and the scoping living subject drawn from the PersonalRela- tionshipRoleType domain, for example, spouse, parent, unrelated friend.	Codes: FTH= Father MTH= Mother
Citizen	Used to capture person information relatir	ng to citizenship.
classCode [11] (M) Role (CS) {CNE:CIT, fixed value= "CIT"}	Structural attribute; this is a "citizen" role.	No further refinement.
id [0*] Role (SET <ii>)</ii>	Identifier(s) for the focal person as a citi- zen of a nation.	No further refinement.
Nation	A politically organized body of people bonded by territory and known as a nation.	
classCode [11] (M) Organization (CS) {CNE:NAT, fixed value= "NAT"}	Structural attribute; this is a 'nation' type of entity.	No further refinement.
determinerCode [11] (M) Organization (CS) {CNE:INSTANCE, fixed value= "INSTANCE"}	Structural attribute; this is a specific en- tity.	No further refinement.
code [11] (M) Organization (CD) {CWE:NationEnti- tyType}	A value that identifies a nation state.	No further refinement.
name [01] Organization (ON)	A non-unique textual identifier or moni- ker for this nation.	No further refinement.

Employee	A relationship of the focal person with an organization to receive wages or salary. The purpose of this class is to identify the type of relationship the employee has to the employer rather than the nature of the work ac- tually performed. For example, it can be used to capture whether the per- son is a Military Veteran or not.	
classCode [11] (M) Employee (CS) {CNE:EMP}	Structural attribute; this is an "employee" role.	No further refinement.
statusCode [01] Employee (CS) {CNE:RoleStatus}	A value specifying the state of this em- ployment relationship (based on the RIM Role class state-machine), for example, active, suspended, terminated.	No further refinement.
occupationCode [01] Employee (CE) {CWE:EmployeeOccupationCode}	A code qualifying the classification of kind- of-work based upon a recognized industry or jurisdictional standard. Occu- pationCode is used to convey the per- son's occupation as opposed to job- ClassCode (not used in this transaction) which characterizes this particular job. For example, it can be used to capture whether the person is a Military Veteran or not.	No further refinement.
LanguageCommunication	A language communication capability of the focal person.	
languageCode [11] (M) Lan- guageCommunication (CE) {CWE:Hu- manLanguage}	A value representing a language for which the focal person has some level of proficiency for written or spoken commu- nication. Examples: Spanish, Italian, Ger- man, English, American Sign.	No further refinement.
preferenceInd [01] LanguageCommunication (BL)	An indicator specifying whether or not this language is preferred by the focal person for the associated mode.	No further refinement.
QueryMatchObservation	Used to convey information about the quality of the match for each rec- ord.	
classCode [11] (M) Observation (CS) {CNE:http://hI7.org/v3bal- lot2007may/html/ infrastructure/vo- cabulary/ActClass.htm - ActClass, de- fault= "OBS"}	Structural attribute – this is an observa- tion.	No further refinement.
moodCode [11] (M) Observation (CS) {CNE:http://hI7.org/v3bal- lot2007may/html/infrastructure/vocab- ulary/ActMood.htm - ActMood, de- fault= "EVN"}	Structural attribute – this is an event.	No further refinement.
code [11] (M) Observation (CD) {CWE:QueryMatchObservationType}	A code, identifying this observation as a query match observation.	No further refinement.
value [11] (M) QueryMatchObservation (INT)	A numeric value indicating the quality of match for this record. It shall correspond to the MinimumDegreeMatch.value attrib- ute of the original query, and it shall have the same meaning (e.g., percentage, in- dicating confidence in the match).	No further refinement.

 Table 10: Message Information Model for Patient Registry Find Candidates

1.9.2.1.1 Special handling for more attributes requested

If there are more than 5 matches, there must be a special handling like in the XCPD transaction (see IHE ITI TF-2b, chapter 3.55.4.2.2.6).

The Responding Gateway has the option of informing the Initiating Gateway when additional demographic attributes may result in a match. This would most often be used in cases where the security and privacy policies do not allow release of patient data unless and until there is a level of assurance that the same patient is referenced. In this case the Responding Gateway cannot return a matching patient or patients because the level of assurance is not great enough. If the Initiating Gateway was able to specify further demographic attributes the Responding Gateway might have greater assurance of the match and thus be able to return the match information.

To indicate this situation in its response the Responding Gateway codes a DetectedIssueEvent within the controlActProcess element, where the code in the actOrderRequired element references one of the coded elements described in Table 11. There may be as many triggerFor elements, each of them containing an actOrderRequired element, as needed to code the attributes which would increase the assurance of the match. The value set for these code elements is <2.16.756.5.30.1.127.3.10.16.1> instead of 1.3.6.1.4.1.19376.1.2.27.1 as described in IHE ITI TF-2b, Table 3.55.4.4.2-4.

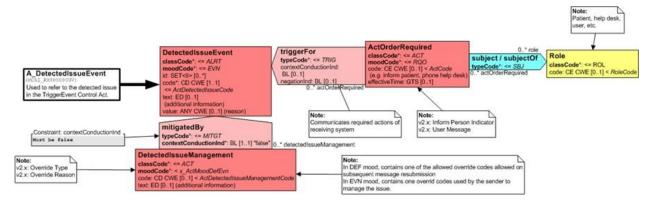


Figure 7: RMIM for DetectedIssueEvent

Value set: PDQ.actOrderRequired (OID: 2.16.756.5.30.1.127.3.10.16.1)

Value for code	Meaning of code	codeSystem		
LivingSubjectAdministrativeG- enderRequested	Requests the LivingSubjectAdministrativeGender attribute be specified	1.3.6.1.4.1.19376.1.2.27.1		
PatientAddressRequested	Requests the PatientAddress attribute be speci- fied	1.3.6.1.4.1.19376.1.2.27.1		
LivingSubjectBirth- PlaceNameRequested	Requests the LivingSubjectBirthPlaceName attrib- ute be specified	1.3.6.1.4.1.19376.1.2.27.1		
BirthNameRequested	Requests the Birth Name attribute be specified	2.16.756.5.30.1.127.3.10.17		

The following example shows part of a response requesting the PatientAddress and the LivingSubjectAdministrativeGender attributes.

```
<detectedIssueEvent classCode="ALRT" moodCode="EVN">
<code code="ActAdministrativeDetectedIssueCode" codeSys-
tem="2.16.840.1.113883.5.4"/>
<triggerFor typeCode="TRIG">
<actOrderRequired classCode="ACT" moodCode="RQO">
<code code="PatientAddressRequested" codeSys-
tem="1.3.6.1.4.1.19376.1.2.27.1"/>
</actOrderRequired>
</triggerFor>
<triggerFor typeCode="TRIG">
<actOrderRequired classCode="ACT" moodCode="RQO">
<code code=" LivingSubjectAdministrativeGenderRequested" codeSys-
tem="1.3.6.1.4.1.19376.1.2.27.1"/>
</actOrderRequired>
</triggerFor>
</detectedIssueEvent>
```

The different return cases should be handled equivalent to the XCPD cases in IHE ITI TF-2b, chapter 3.55.4.2.3 Expected Actions.

1.10 Requirements on XCPD for Cross- Community Patient Discovery

XCPD is used in Switzerland for resolving the national patient identifier (EPR-SPID) into the community identifiers (MPI-PID) in another affinity domain/community. The Query can either return an exact match or no match.

1.10.1 Modes and Options

The Cross Gateway Patient Discovery transaction [ITI-55] has several modes. For the EPR only the Shared/National Patient Identifier Query mode or Demographic Query and Feed mode MUST be used. Other modes as defined in this transaction (see also IHE ITI TF-2b, chapter 3.55.1) MUST NOT be used.

The Health Data Locator and Revoke Option of the Patient Location Query transaction [ITI-56] MUST NOT be used.¹

1.10.2 Cross Gateway Patient Discovery Request

Caching

The Initiating Gateway may specify a duration value in the SOAP Header element of the request. This value suggests to the Responding Gateway a length of time that the Initiating Gateway recommends caching any correlation resulting from the interaction. This values MUST NOT exceed 3 days. See also IHE ITI TF-2b, chapter 3.55.4.1.

¹ http://www.ihe.net/uploadedFiles/Documents/ITI/IHE_ITI_Suppl_XCPD_HDL_Revoke_Option.pdf

1.10.2.1 Major Components of the Patient Registry Query by Demographics

LivingSubjectId Parameter is the only required query Parameter. The following parameters of IHE ITI TF-2b, chapter 3.55.4.1.2.1 MAY be used:

- LivingSubjectAdministrativeGender
 - value [1..1] ParameterItem (CE) {CWE:AdministrativeGender}
- LivingSubjectBirthTime
 - value [1..1] ParameterItem (IVL<TS>)
- LivingSubjectName
 - value [1..1] ParameterItem (PN)

The LivingSubjectId parameter MUST contain the EPR-SPID.

PRPA_HD201306IHE Patient Registry Query by De- mographics	This HMD extract defines the mes- sage used to query a community for patients matching a set of de- mographics information. Derived from Figure 3.55.4.1.2-1 (PRPA_RM201306IHEXCPD)	Swiss National Extension	
QueryByParameter	The entry point for the domain content	in this query.	
queryld [11] QueryByParameter (II)	Unique identifier for the query	No further refinement.	
statusCode [11] (M) QueryByParameter (CS) {CNE:QueryStatusCode, fixed value="new"}	The status of the query, shall be "new"	No further refinement.	
responseModalityCode [11] QueryByParameter (CS) {CNE:Re- sponseModality, fixed value="R"}	The mode of the response – always real-time.	No further refinement.	
responsePriorityCode [11] QueryByParameter (CS) {CNE:Query- Priority}	Either "I" or "D" shall be specified. "I" (Immediate) indicates that the Re- sponding Gateway is required to send an immediate response. "D" (Deferred) indicates the Responding Gateway is required to send a de- ferred response, see Section 3.55.6.2.	"I" shall be specified.	
initialQuantity [01] QueryByParameter (INT)	Not supported, any value will be ig- nored by responder.	No further refinement.	
initialQuantityCode [01]	Not supported, any value will be ig- nored by responder.	No further refinement.	
QueryByParameter (CE) {CWE:QueryRequestLimit, de- fault="RD"}		No further refinement.	
MatchAlgorithm	This parameter conveys instructions to fying the preferred matching algorithm		
value [11] ParameterItem (ST)	The name of the algorithm	No further refinement.	
semanticsText [11] ParameterItem (ST){default= "MatchAl- gorithm"}		No further refinement.	
MinimumDegreeMatch	This parameter conveys instructions to the Responding Gateway speci- fying minimum degree of match to use in filtering results and may be ignored.		

value [11] ParameterItem (INT)	The numeric value of the degree of match. Shall be value between 0 and 100.	No further refinement.	
semanticsText [11] ParameterItem (ST){default= "Mini- mumDegreeMatch"}		No further refinement.	
LivingSubjectAdministrativeGender	This query parameter is a code representing the administrative gende of a person in a patient registry.		
value [11] ParameterItem (CE) {CWE:Administra- tiveGender}		No further refinement.	
semanticsText [11] ParameterItem (ST){default= "LivingSubject.adminis- trativeGender"}		No further refinement.	
LivingSubjectBirthTime	This query parameter is the birth date	of a living subject.	
value [11] ParameterItem (IVL <ts>)</ts>	A date or date range. This parameter can convey an exact moment (e.g., January 1, 1960 @ 03:00:00 EST), an approximate date (e.g., January 1960), or even a range of dates (e.g., December 1, 1959 through March 31, 1960).	A birthdate (YYYYMMDD).	
semanticsText [11] ParameterItem (ST){default= "Living- Subject.birthTime"}		No further refinement.	
LivingSubjectId			
value [1*] (M) ParameterItem (II)	A patient identifier, used to assist in finding a match for the query and, when so designated by the Initiating Gateway, used by the Responding Gateway in a XCA Cross Gateway Query directed to the Community designated by the homeCommunityId value specified in the Control Act Wrapper – see Section 3.55.4.1.2.4.	MUST contain only the EPR- SPID.	
semanticsText [11] ParameterItem (ST){default= "Living- Subject.id"}		No further refinement.	
LivingSubjectName	This query parameter is the name of a LivingSubjectName are provided, the r possible alternatives, logically connect	eceiver must consider them as	
value [11] ParameterItem (PN)	Only one instance of the value ele- ment is allowed. Only some of the name parts may be populated. If, for example, only the family and given name parts of a person's name are sent, then the query would match all persons with that family name and given name regardless of their ini- tials. The use attribute of the value el- ement shall not be set to "SRCH".	No further refinement.	
semanticsText [11] ParameterItem (ST){default= "Living- Subject.name"}		No further refinement.	

PatientAddress	This query parameter is a postal ad- dress for corresponding with a pa- tient. There shall be only a single Pa- tientAddress element.	MUST NOT be used.		
value [1*] ParameterItem (AD)	Multiple instances of the value ele- ment within a Patient Address may be specified and are combined with OR logic.	MUST NOT be used.		
semanticsText [11] ParameterItem (ST){default= "Pa- tient.addr"}		MUST NOT be used.		
LivingSubjectBirthPlaceAddress	This query parameter is a patient's birthplace represented as an address	MUST NOT be used.		
value [1*] ParameterItem (SET <ad>)</ad>		MUST NOT be used.		
semanticsText [11] ParameterItem (ST){default= "LivingSubject.Birth- Place.Addr"}		MUST NOT be used.		
LivingSubjectBirthPlaceName	This query parameter is a patient's birthplace represented as a place name	MUST NOT be used.		
value [1*] ParameterItem (SET <en>)</en>		MUST NOT be used.		
semanticsText [11] ParameterItem (ST){default= "LivingSubject.Birth- Place.Place.Name"}		MUST NOT be used.		
PrincipalCareProviderId	This query parameter is the care pro- vider identifier of a person who has been assigned as the principal care provider of this patient. The requestor may specify multiple Principal- CareProviderId elements which re- sponder shall consider as possible al- ternatives, logically connected with an "or".	MUST NOT be used.		
value [11] ParameterItem (II)	There shall have only one id in the "value" attribute.	MUST NOT be used.		
semanticsText [11] ParameterItem (ST){default= "As- signedProvider.id"}		MUST NOT be used.		
MothersMaidenName	This query parameter is the maiden name of a focal person's mother. It is included as a parameter because it is a common attribute for confirming the identity of persons in some registries. This parameter does not map to a single RIM attribute, instead, in RIM terms Mother's maiden name is the person name part of "family" with an EntityNamePartQualifier of "birth" for the person who is the player in a Per- sonalRelationship of type of "mother" to the focal person.	MUST NOT be used.		
value [11] ParameterItem (PN) A person name. In this case it may consist of only the given name part, the family name part, or both.		MUST NOT be used.		
	1	MUST NOT be used.		

ParameterItem (ST){default= "Per- son.MothersMaidenName"}		MUST NOT be used.
PatientTelecom	This query parameter is a telecom- munications address for communi- cating with a living subject in the con- text of the target patient registry. It could be a telephone number, fax number or even an email address. There shall be only a single Pa- tientTelecom element.	MUST NOT be used.
value [1*] ParameterItem (TEL)	A telecommunications address. The scheme attribute specifies whether this is a telephone number, fax num- ber, email address, etc. Multiple in- stances of the value element within a PatientTelecom may be specified and are combined with OR logic.	MUST NOT be used.
semanticsText [11] ParameterItem (ST){default= "Pa- tient.telecom"}		MUST NOT be used.

Table 12: Message Information Model for the Patient Registry Query by Demographics Message

Reverse Cross-Gateway Queries

Reverse Cross-Gateway Queries MUST NOT be used (see IHE ITI TF-2b, chapter 3.55.4.1.2.4).

1.10.3 Cross Gateway Patient Discovery Response Caching

The Responding Gateway may specify a duration value in the SOAP Header element of the response. This value suggests to the Initiating Gateway a length of time that the Responding Gateway recommends caching any correlation resulting from the interaction. This values MUST NOT exceed 3 days. See also IHE ITI TF-2b, chapter 3.55.4.2.

1.10.3.1 Major Components of the Patient Registry Find Candidates Response Message

The QueryMatchObservation class is used to convey information about the quality of the match for the record returned by the query response. This value MUST contain a numeric value greater 0 (0 is excluded because subjectOf element is not present if there is no match) and below or equal 100 (for an exact match) indicating the confidence in the match for this record (0 < percentage value <= 100).

The Message Information Model for the Patient Registry Find Candidates Response message is further restricted within the EPR:

PRPA_HD201310IHE Patient Registry Find Candidates Re- sponse	This HMD extract defines the mes- sage used to return records from a patient registry in response to a Find Candidates Query. Derived from Figure 3.55.4.2.2-1 (PRPA_RM201310IHE)			
Patient	The primary record for the focal person	n.		
classCode [11] (M) Patient (CS) {CNE:PAT}	Structural attribute; this is a "patient" role.	No further refinement.		
id [11] (M) Patient (SET <ii>)</ii>	The Patient Identifier to be used in subsequent XCA Cross Gateway Query transactions related to this pa- tient when sent to the Responding Gateway sending the response. All	The MPI-PID MUST be re- turned, if there is a match from the EPR-SPID.		

		Гт		
	other patient identifiers shall be spec- ified in the OtherIDs.id attribute.			
statusCode [11] Patient (CS) {CNE:active, fixed value= "active"}	A value specifying the state of this record in a patient registry (based on the RIM role class state-machine). This record is active.	No further refinement.		
confidentialityCode [0] Patient (SET <ce>) {CWE:Confidential- ity}</ce>	Value(s) that control the disclosure of information about this living subject as a patient.	MUST NOT be used.		
veryImportantPersonCode [0] Patient (CE) {CWE:PatientImportance}	A code specifying the patient's spe- cial status granted by the scoper or- ganization, often resulting in pre- ferred treatment and special consid- erations. Examples include board member, diplomat.	MUST NOT be used.		
Person	A subtype of LivingSubject repre- senting a human being either Per- son.name or Patient.id must be non- null.	The Patient.id must be non-null.		
classCode [11] (M) Person (CS) {CNE:PSN, fixed value= "PSN"}	Structural attribute; this is a "person" entity.	No further refinement.		
determinerCode [11] (M) Person (CS) {CNE:INSTANCE, fixed value= "INSTANCE"}	Structural attribute; this is a specific person.	No further refinement.		
name [1] Person (BAG <pn>) {null, fixed value nullFlavor="NA"}</pn>	Name(s) for this person. May be null i.e., <name nullflavor="NA"></name> only if the request contained only a patient identifier and no demographic data.	No further refinement.		
telecom [0] Person (BAG <tel>)</tel>	Telecommunication address(es) for communicating with this person.	MUST NOT be used.		
administrativeGenderCode [0] Person (CE) {CWE:AdministrativeGen- der}	A value representing the gender (sex) of this person. Note: this attrib- ute does not include terms related to clinical gender which is a complex physiological, genetic and sociologi- cal concept that requires multiple ob- servations in order to be comprehen- sively described.	No further refinement.		
birthTime [0] Person (TS)	The date and time this person was born.	No further refinement.		
deceasedInd [0] Person (BL)	An indication that this person is dead.	MUST NOT be used.		
deceasedTime [0] Person (TS)	The date and time this person died.	MUST NOT be used.		
multipleBirthInd [0] Person (BL)	An indication that this person was part of a multiple birth.	MUST NOT be used.		
multipleBirthOrderNumber [0] Person (INT)	The order in which this person was born if part of a multiple birth.	MUST NOT be used.		
addr [0] Person (BAG <ad>)</ad>	Address(es) for corresponding with this person.	MUST NOT be used.		
maritalStatusCode [0] Person (CE) {CWE:MaritalStatus}	A value representing the domestic partnership status of this person.	MUST NOT be used.		
religiousAffiliationCode [0] Person (CE) {CWE:ReligiousAffiliation}	A value representing the primary reli- gious preference of this person.	MUST NOT be used.		

		1		
raceCode [0] Person (SET <ce>) {CWE:Race}</ce>	A set of values representing the races of this person.	MUST NOT be used.		
ethnicGroupCode [0] Person (SET <ce>) {CWE:Ethnicity}</ce>	A set of values representing the eth- nic groups of this person.	MUST NOT be used.		
OtherIDs	Used to capture additional identifiers for the person such as a Drivers' li- cense or Social Security Number.	This node with its attributes MUST NOT be used		
PersonalRelationship	A personal relationship between the focal living subject and another living subject.	This node with its attributes MUST NOT be used		
Citizen	Used to capture person information relating to citizenship.	This node with its attributes MUST NOT be used		
Nation	A politically organized body of people bonded by territory and known as a nation.	This node with its attributes MUST NOT be used		
Employee	A relationship of the focal person with an organization to receive wages or salary. The purpose of this class is to identify the type of relationship the employee has to the employer rather than the nature of the work actually performed. For example, it can be used to capture whether the person is a Military Veteran or not.	This node with its attributes MUST NOT be used		
LanguageCommunication	A language communication capability of the focal person.	This node with its attributes MUST NOT be used		
QueryMatchObservation	Used to convey information about the quality of the match for each rec- ord.			
classCode [11] (M) Observation (CS) {CNE:http://hl7.org/v3bal- lot2007may/html/infra structure/vocabu- lary/ActClass.htm - ActClass, default= "OBS"}	Structural attribute – this is an observation.	No further refinement.		
moodCode [11] (M) Observation (CS) {CNE:http://hl7.org/v3bal- lot2007may/html/infra structure/vocabu- lary/ActMood.htm - ActMood, default= "EVN"}	Structural attribute – this is an event.	No further refinement.		
code [11] (M) Observation (CD) {CWE:QueryMatchObservationType}	A code, identifying this observation as a query match observation.	No further refinement.		
value [11] (M) QueryMatchObservation (INT)	A numeric value indicating the quality of match for this record. It shall corre- spond to the MinimumDegree- Match.value attribute of the original query, and it shall have the same meaning (e.g., percentage, indicating confidence in the match).	A numeric value between 0 (ex- cluded) and 100 (0 < percent- age value <= 100) MUST be used (100 for an exact match).		

Table 13: Message Information Model for Patient Registry Find Candidates

1.11 Requirements on HPD for Replication

1.11.1 Introduction

The Healthcare Provider Directory (HPD) profile is extended to support the incremental replication of the entire directory or parts of it to a second directory (across organizational boundaries). This extension will support the integration of multiple Swiss organizations with a single national HPD service, providing them with the support for the asynchronous synchronization of the directory content, without sacrificing their operational independence.

Scenario	A Provider Information Consumer is used to feed a second directory based on changes applied.				
Triggering event	A new provider is published to the Provider Information Directory.				
Involved actors	Provider Information Directory Provider Information Consumer				
Short description	The Provider Information Consumer issues a Provider Information Delta Download transaction to retrieve valid mutations from the Provider Information Directory.				
Pre-conditions	The actor is authenticated and authorized to communicate with the Provider Infor- mation Directory.				
Post-conditions	The content of the Provider Information Directory is unchanged and the replication at the Provider Information Consumer is updated.				
Activities flow1. Based on a timer (or on a notification), the Provider Information Consume a Provider Information Delta Download transaction to download all delta c since the last successful transaction; 2. Optionally, some filtering criteria are processed.					

1.11.2	Use-case:	Provider	information	replication
--------	-----------	----------	-------------	-------------

Table 14: Use-case: Provider information replication

1.11.3 Actors / Transactions

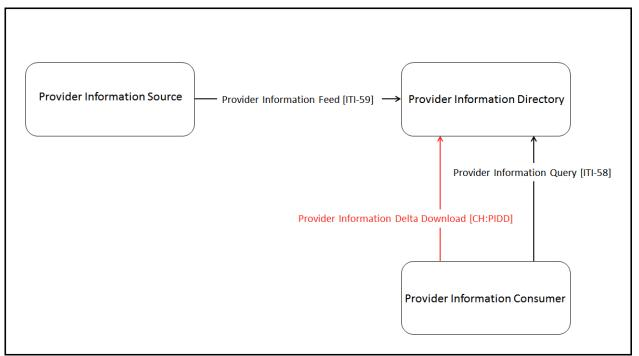


Figure 8: Swiss extended HPD Actors / Transactions

1.11.3.1 Provider Information Directory

The Provider Information Directory is extended with the following option:

Provider Information Delta Download Option

This option requires the implementation of the Swiss Provider Information Delta Download [CH:PIDD] transaction.

1.11.3.2 Provider Information Consumer

The Provider Information Consumer is extended with the following option:

Provider Information Delta Download Option

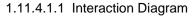
This option requires the implementation of the Swiss Provider Information Delta Download [CH:PIDD] transaction.

1.11.4 Transactions

1.11.4.1 Provider Information Delta Download [CH:PIDD]

This transaction schema extends the DSMLv2 interface by supporting an additional SOAP schema (see Appendix B – Provider Information Delta Download schema (PIDD.xsd) on page 56) and an additional wsdl operation:

```
<operation name="ProviderInformationDownloadRequest">
        <soap:operation soapAction="urn:ihe:iti:2010:ProviderInformationDownload" />
        <input>
            <soap:body use="literal" />
            </input>
            <output>
                <soap:body use="literal" />
                </output>
                <soap:body use="literal" />
                </output>
                 </output>
                 </output>
                 </output>
                 </output>
                 </output>
                 </output>
                </output>
                 </output>
                 </output>
                 </output>
                 </output>
                 </output>
                 </output>
                 </output>
                    </output>
                    </output>
                     </output>
                    </output>
                    </output>
                    </output>
                      </output>
                    </output>
                     </output>
                        <
```



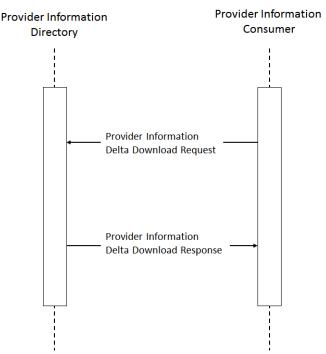


Figure 9: Provider Information Delta Download (CH:PIDD) interaction diagram

1.11.4.1.2 Provider Information Delta Download Request

Provider Information Consumer initiates a Provider Information Delta Download Request to the Provider Information Directory. This request includes:

- A required **fromDate** parameter to define the inclusive range starting date of the requested transactions sequence;
- An optional **toDate** parameter to define the inclusive range ending date of the requested transactions sequence (default: current time on the central query service server);
- An optional **filterMyTransactions** boolean parameter to manage the server side filtering of the author issued transactions (default: true);

The attribute "filter my transaction" in the HPD request will work as follows: true: Returns the records (according to query) except those of the requesting community false: Returns all records including the ones of the requesting community

1.11.4.1.3 Provider Information Delta Download Response

The response message contains a sequence of DSMLv2 batchRequest elements.

1.11.5 Message Semantics

1.11.5.1 HPD Schema Content

1.11.5.1.1.1 Identifiers

Organizational (e.g. hospitals) and Individual (healthcare professionals) Providers are identified by Object Identifiers (OID). For Individual Provider, the ID is equal to the GLN¹ of the Individual Provider.

For IDs of Organizational Providers the following requirements must be met:

- If an Organizational Provider possesses an OID that is registered with a national OID register for health care OIDs, this OID has to be used.
- If an Organizational Provider does not possess an OID that is registered in a national OID register, the OID for this Organizational Provider has to comply with ISO/IEC 9834.
- For Swiss Organizational Providers that do not possess a unique OID registered in the Swiss healthcare OID register (RefData)², the OID consists of the RefData-registered OID for the higher-level healthcare facility this organization belongs to, plus an extension of this OID that is issued and maintained by the responsible healthcare facility.

¹ http://www.refdata.ch/content/partner_d.aspx?Nid=6&Aid=908&ID=412

² http://oid.refdata.ch/

1.11.5.1.2 Attribute

Some additional restrictions apply to the Swiss national extension of the IHE ITI HPD Profile to ensure a better quality of the data. The following sections report the list of attributes supported, together with some indications on the deviations from the original HPD profile and ISO standard for organizational providers, individual providers and the relations between the two.

Conventions:

Optionality column: O = Optional; R = Required; S = System

Cardinality column: S = Single-valued, M = Multi-valued;

HPD Concept	Object class	Attribute name	Data type	Car- dinal- ity	Op- tion- ality	Techn. Re- marks	Min L.	Max L.	Comments	Swiss National Extension
Unique Entry Identifier	inetOrgPerson	uid	DString	S	R	validated	DN re- stricti on	DN re- striction	No further restrictions except for the technically given maximum length of 255 characters for the complete «distinguished name» (DN), including the uid. Validation if prefix correlates with currently logged-in community: "uid= <shclssuername>:"</shclssuername>	UID RDN = prefix:id Prefix issued by FOPH. ID chosen by community.
Provider "Identifiers"	HCProfessional	hcldentifier	DString	М	R	validated	1	256	Issuing Authority:Type:ID:Status (where ID = GLN and Status = "active" or "inactive" or "revoked" or "suspended") Example: RefData:GLN:7601001064577:active Validation: It is validated whether at least one values that begins with <i>RefData:GLN:</i> is present. It is validated if the number after RefData:GLN: consists of thirteen digits.	
Provider Type	HCProfessional	hcProfession	DString	М	R	validated	1	256	Only valid MDI codes according to value set HCProfes- sional.hcProfession (Id 2.16.756.5.30.1.127.3.10.8.1) are allowed. Format = IssuingAuthority:Code System:Code (where IssuingAuthority = BAG, CodeSystem = ID of the value set and Code = code of the respective concept)	
Provider Type description	person	description	DString	М	R		1	1024	DisplayName in English corresponding to code in attribute hcPro- fession	object class "person" instead of "inetOrgPerson"
Provider Status	HPDProvider	hpdProviderStatus	DString	s	0	validated	1	64	valid values: Active, Inactive, Retired, Deceased (case insensitive validation)	
Provider Primary Name	inetOrgPerson	displayName	DString	S	R		1	256		
Provider Title	Organization- alPerson	title	DString	S	0		1	128		object class "organizationalPerson" instead of "inet- OrgPerson"

HPD Concept	Object class	Attribute name	Data type	Car- dinal- ity	Op- tion- ality	Techn. Re- marks	Min L.	Max L.	Comments	Swiss National Extension
Provider First Name	inetOrgPerson	givenName	DString	М	0		1	128	contains the first name by which someone is known	Optionality: O instead of R2
Provider Middle Name	inetOrgPerson	initials	DString	М	0		1	6	contains all other first and middle names	
Provider Last Name	person	sn	DString	S	R		1	128	contains the last name	- Cardinality: S instead of M - object class: "person" instead of "inetOrgPerson"
Provider Known Names	person	cn	DString	Δ	R	validated	1	128	Validation: Values structured according to ISO 21091 (2013) "9.2.2.3 General name". However, the discrete structural elements are not validated. Thus validation according to: '[string], [string], [string]'. The attribute shall be filled by the communities according to ISO 21091 (2013) "9.2.2.3 Common Name". i.e.: Surname, Given Names, UID	object class: "person" instead of "inetOrgPerson"
Provider Language Sup- ported	HPDProvider	hpdProviderLan- guageSupported	DString	М	0		1	64		Encoded using ISO-639-1
Provider Gender	Natural Person	gender	PString	S	0	validated	1	64	valid values according to RFC 2985: Male ("m" "M") or female ("f" "F"). Values will not be validated against the MDI value set EprGender.	
Provider medical records deliver email address	HPDProvider	hpdMedi- calRecordsDeliver- yEmailAddress	DString	S	0		1	256		
Provider e-mail address	inetOrgPerson	mail	DString	М	0		1	256		
S-MIME Certificate	inetOrgPerson	userSMIMECertifi- cate	OString	Μ	0		1	32768		
Signing Certificate	HCProfessional	hcSigningCertifi- cate	OString	М	0		1	32768		
User Certificate	inetOrgPerson	userCertificate	OString	М	0		1	32768		
Creation Date	System	createTimestamp	GTime	S	System	read-only / opera- tional			Timestamp when the value was created	
Last Update date	System	modifyTimestamp	GTime	S	System	read-only / opera- tional			Timestamp when the value was modified	
Provider facility name	Organization- alPerson	physicalDelivery- OfficeName	DString	М	0		1	128		 object class: "organizationalPerson" instead of "inet- OrgPerson" Optionality: O instead of R2

HPD Concept	Object class	Attribute name	Data type	Car- dinal- ity	Op- tion- ality	Techn. Re- marks	Min L.	Max L.	Comments	Swiss National Extension
Provider Mailing Addresse	HPDProvider	hpdProviderMail- ingAddress	DString	м	0		1	4096		Optionality: O instead of R2
Provider Billing address	HPDProvider	hpdProviderBillin- gAddress	DString	М	0		1	4096		
Provider Practice Address	HPDProvider	hpdProviderPrac- ticeAddress	DString	М	0		1	4096	Necessary for clear identification of the healthcare professional by the patient. The communities are urged to fill the attribute if possible.	Optionality: O instead of R2
Provider Practice Organi- zation	HCProfessional	hcPracticeLocation	DN	м	0	validated	DN re- stricti on	DN re- striction	Only references to valid DNs and members from the same com- munity are allowed. I.e. the referenced item must have the same community prefix as the currently logged-in community.	
Provider Business Phone	person, organi- zationalPerson	telephoneNumber	DString	М	0		1	64		 object class: "person" and "organizationalPerson" in- stead of " inetOrgPerson Optionality: O instead of R2
Provider Mobile phone	inetOrgPerson	mobile	DString	м	0		1	64		Optionality: O instead of R2
Provider Pager	inetOrgPerson	pager	DString	М	0		1	64		Optionality: O instead of R2
Provider Fax	Organization- alPerson	facsimileTele- phoneNumber	DString	М	0		1	64		 object class: "organizationalPerson" instead of "inet- OrgPerson" Optionality: O instead of R2
Provider Specialty	HCProfessional	hcSpecialisation	DString	М	0	validated	1	256	Only valid MDI codes according to value set HCProfes- sional.hcSpecialisation (Id 2.16.756.5.30.1.127.3.10.8.2) are al- lowed. Format = IssuingAuthority:Code System:Code[: Display- Name] The suffix :DisplayName is optional and will not be validated against the DisplayName stored in the MDI. Thus, only the part "Is- suingAuthority:Code System:Code" is validated. Duplicates with the same code but with different DisplayName are not allowed.	
Provider Relationship	HPDProvider	memberOf	DN	М	0	read-only / calculated			This attribute is calculated and can only be edited indirectly via the other side groupOfNames.member	
Legal Address	HPDProvider	hpdProviderLe- galAddress	DString	S	0		1	4096		
	HCProfessional	HcRegistrationSta- tus	DString	М	R	validated	1	64	Only valid value is "Unknown" (case-insensitive)	Attribute is not listed explicitly in IHE HPD Trial Imple- mentation of August 31, 2015, but was introduced as a mandatory field due to the specification in ISO 21091: 2013 (which is referenced in IHE HPD Trial Implemen- tation).

HPD Concept	Object class	Attribute name	Data type	dinal-		Techn. Re- marks	Min L.	Max L.	Comments	Swiss National Extension
	top	objectClass	OID	м	Must	validated	Ob- ject iden- tifier	Object identi- fier	Only defined objectClasses are allowed.	

Table 15: HPD Individual Provider Attributes

NOTE: HPD profile or ISO standard format restrictions are not reported here; more information on these restrictions and on additional attributes are available in the IHE ITI HPD Supplement for Trial Implementation, Table 3.58.4.1.2.2-1: Individual Provider Mapping applies.

HPD Concept	Object class	Attribute name	Data type	Car- dinal- ity	Op- tion- ality	techn Re- marks	Min L.	Max L.	Comments	Swiss National Extension
Unique Entity Identifier	uidObject	uid	DString	S	R	validated	DN re- stricti on	DN re- striction	No further restrictions except for the technically given maximum length of 255 characters for the complete «distinguished name» (DN), including the uid. Validation if prefix correlates with currently logged-in community: "uid= <shclssuername>:"</shclssuername>	UID RDN = prefix:id Prefix issued by FOPH. ID chosen by community.
Org Identifiers	HCRegulatedOr- ganization	hcldentifier	DString	м	R	validated	1	256	Issuing Authority:Type:ID:Status (ID = OID or BUR number If ID = OID, status = "active" or "inactive" or "revoked" or "sus- pended" If ID = BUR number, status = "active" or "inactive" or " deleted" or "unknown" Example with OID: RefData:OID:2.99:active Example with BUR number: BFS:BUR:94763827:active Validation: Validation whether there is at least one value which starts with "RefData:OID:" Validation whether the OID is unique in the whole directory in HCRegulatedOrganization.hcldentifier.	
Organization known names	Organization	0	DString	М	R		1	128	other name(s)	Optionality: R instead of R2
Organization Name	HCRegulatedOr- ganization	HcRegisteredName	DString	М	R		1	128	legal name(s)	
Org Type	Organization	businessCategory	DString	М	R	validated	1	128	Only valid MDI codes according to value set Documen- tEntry.healthcareFacilityTypeCode (Id	Optionality: R instead of O

HPD Concept	Object class	Attribute name	Data type	Car- dinal- ity	Op- tion- ality	techn Re- marks	Min L.	Max L.	Comments	Swiss National Extension
									2.16.756.5.30.1.127.3.10.1.11) are allowed. Format = IssuingAuthority:Code System:Code	
Org Type Description	Organization	description	DString	М	0		1	1024	DisplayName in English corresponding to code in attribute busi- nessCategory	
Org Status	HPDProvider	hpdProviderStatus	DString	S	0	validated	1	64	Allowed values: Active, Inactive (Case insensitive validation)	
Org Contact	HCRegulatedOr- ganization	ClinicalInformation- Contact	DN	м	0	validated	DN re- stricti on	DN re- striction	Only references to valid DNs and elements from the currently logged-in community are allowed. I.e the referenced element must have the same community prefix as the currently logged-in com- munity.	
Org Practice Address	HPDProvider	hpdProviderPrac- ticeAddress	DString	М	0		1	4096	Necessary for the clear identification of an organisation by the pa- tient. It is highly recommended to provide values for this attribute if possible.	Optionality: O instead of R2
Org Billing Address	HPDProvider	hpdProviderBillin- gAddress	DString	Μ	0		1	4096		
Org Mailing Address	HPDProvider	hpdProviderMail- ingAddress	DString	М	0		1	4096		Optionality: O instead of R2
Provider Language Sup- ported	HPDProvider	hpdProviderLan- guageSupported	DString	М	0		1	64		Encoded using ISO-639-1
Org Speciality	HCRegulatedOr- ganization	HcSpecialisation	DString	М	0	validated	1	256	Only valid MDI codes according to value set DocumentEntry.prac- ticeSettingCode (Id 2.16.756.5.30.1.127.3.10.1.18) are allowed. Format = IssuingAuthority:Code System:Code[:DisplayName] The suffix :DisplayName is optional and thus is not validated against the DisplayName stored in the MDI. I.e. only the first part of the string (IssuingAuthority:Code Sys- tem:Code) is validated. Doublets with the same code but varying DisplayName are not allowed.	
Signing Certificates	HCRegulatedOr- ganization	HcSigningCertifi- cate	OString	Μ	0		1	32768		
Organization Certificate	HCRegulatedOr- ganization	HcOrganizationCer- tificates	OString	М	0		1	32768		
Org Business Phone	Organization	telephoneNumber	DString	М	0		1	64		Optionality: O instead of R2
Org Fax	Organization	facsimileTele- phoneNumber	DString	Μ	0		1	64		Optionality: O instead of R2

HPD Concept	Object class	Attribute name	Data type	Car- dinal- ity	Op- tion- ality	techn Re- marks	Min L.	Max L.	Comments	Swiss National Extension
Provider Relationship	HPDProvider	memberOf	DN	м	0	read-only / calculated			Reference to community or parent org The value of this attribute is calculated and can only be modified indirectly by modifying the counterpart element groupOf- Names.member.	
Creation Date	System	createTimestamp	GTime	Single	System	read-only / opera- tional			Timestamp when the object was created.	
Last Update Date	System	modifyTimestamp	GTime	Single	System	read-only / opera- tional			Timestamp, when the object was modified.	
Legal Address	HPDProvider	hpdProviderLe- galAddress	DString	s	0		1	4096		
	HPDProvider	hpdMedi- calRecordsDeliver- yEmailAddress	DString	S	0		1	256		This attribute is missing in the IHE HPD Trial Imple- mentation of August 31, 2015. Since it belongs to ob- ject class HPDProvider we regard it not only as part of object class HCProfessional but also as part of HCRegulatedOrganization.
	top	objectClass	OID	м	Must	validated	Ob- ject iden- tifier	Object identi- fier	Only defined objectClasses are allowed.	

Table 16: HPD Organizational Provider Attributes

NOTE: HPD profile or ISO standard format restrictions are not reported here; more information on these restrictions and on additional attributes are available in the IHE ITI HPD Supplement for Trial Implementation, Table 3.58.4.1.2.2.3-1: Organizational Provider Mapping applies.

HPD Concept	Object class	Attribute name	Data type	Car- di- nal- ity	Op- tion- ality	tech- nical Re- marks	Min L.	Max L.	Comments	Swiss National Extension
Relationship Name	groupOfNames	cn	Dstring	S	R		1	128	CN RDN = prefix:id Prefix issued by FOPH. ID chosen by community. No further restrictions except for the maximum length of 128 char- acters. This attribute is used as RDN in groupOfNames as well as in Inet- OrgPerson.cn Validation if prefix correlates with currently logged-in community: "uid= <shclssuername>:"</shclssuername>	
Owning organization	groupOfNames	owner	DN	S	R	validated	DN re- striction	DN re- striction	Only references to valid DNs and elements from the currently logged-in community are allowed. I.e. the referenced element must have the same community prefix as the currently logged-in community. Validation: Only OU=HCRegulatedOrganization or OU=CHCom- munity are allowed.	Optionality: R instead of R2
Member providers	HPDProvider	member	DN	М	0	validated	DN re- striction	DN re- striction	Only references to valid DNs and elements from the currently logged-in community are allowed. I.e. the referenced element must have the same community prefix as the currently logged-in community. Member HO is allowed if owner OU=HCRegulatedOrganization or owner OU=CHCommunity. Member HP is allowed if owner OU=HCRegulatedOrganization.	
	top	objectClass	OID	М	Must	validated	Object identi- fier	Object identi- fier	Only defined objectClasses are allowed.	

Table 17: HPD Relationship Attributes

1.12 Requirements on XDS MU and RMU

It is up to the community to describe in policies which metadata, if any, shall be updated by which role.

This excludes:

- The confidentialityCode and deletionStatus that can always be changed by patients, but never by healthcare professionals
- The availabilityStatus has to be able to be changed by healthcare professionals for documents published by healthcare professionals
- Metadata listed in the list of immutable attributes (see section 1.12.1)

If a community allows the update of other metadata, the following rules apply:

- Metadata of documents published by patients must not be updated by health care professionals.
- Metadata of documents published by health care professionals must not be updated by patients with the exception of the confidentialityCode and deletionStatus.
- Metadata of documents published by healthcare professionals are allowed to be updated by other healthcare professionals, but only in their home community.
- A user acting in the role of a Document Administrator (DADM) is allowed to change metadata of all documents, but only within its home community.

1.12.1 Immutable Metadata Attributes

The following attributes MUST NOT be updated by XDS MU neither by RMU:

- creationTime
- documentAvailability
- entryUUID
- hash
- homeCommunityId
- limitedMetadata
- logicalId
- objectType
- repositoryUniqueId
- size
- sourcePatientId
- uniqueld
- version

The following attribute shall only be updated by a user acting in the role of a Document Administrator (DADM):

patientId

2 Appendix

2.1 Appendix A – AuditMessage schema (AuditMessage.xsd)

The IHE schema is based on the DICOM Standard, Part 15, Annex A.5 Audit Trail Message Format Profile (see http://medical.nema.org/medical/dicom/current/output/chtml/part15/sect_A.5.html). The required IHE modifications of DICOM PS3.15 2017c are available at: https://gazelle.ihe.net/XSD/IHE/ATNA/dicom ihe ps3.15 a.5.1 2017c.xsd).

2.2 Appendix B – Provider Information Delta Download schema (PIDD.xsd)

See https://www.bag.admin.ch/epra

3 Figures

Figure 1: Swiss EPR circle of trust	4
Figure 2: Swiss Patient Identifier	5
Figure 3: XUA Actors for the use within one community	
•	
•	
•	
Figure 4: XUA Actors for the use in cross-community communications Figure 5: Use Case Roles for Get X-User Assertion Figure 6: Get X-User Assertion interaction diagram Figure 7: RMIM for DetectedIssueEvent Figure 8: Swiss extended HPD Actors / Transactions Figure 9: Provider Information Delta Download (CH:PIDD) interaction diagram	1 1 1 3 4

4 Tables

Table 1: DeletionStatus in the document metadata	6
Table 2: Metadata Optionality	7
Table 3: XUA actors and transactions	11
Table 4: Required groupings of actors defined in this national extension	11
Table 5: Required groupings of actors in the EPR with actors defined in this national extension	12
Table 6: Error and corresponding codes oft the Get X User Assertion transaction	18
Table 7: Required attributes of the second <activeparticipant> element of the ATNA record</activeparticipant>	26
Table 8: Attributes of the third <activeparticipant> element of the ATNA record</activeparticipant>	27
Table 9: Patient Active and Revise Model Attributes	32
Table 10: Message Information Model for Patient Registry Find Candidates	36
Table 11: Coded Values for actOrderRequired code	37
Table 12: Message Information Model for the Patient Registry Query by Demographics Message	42
Table 13: Message Information Model for Patient Registry Find Candidates	44
Table 14: Use-case: Provider information replication	45
Table 15: HPD Individual Provider Attributes	51
Table 16: HPD Organizational Provider Attributes	53
Table 17: HPD Relationship Attributes	54